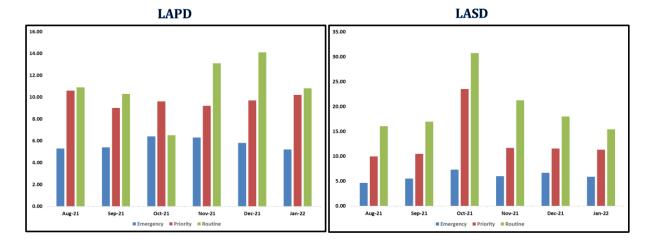
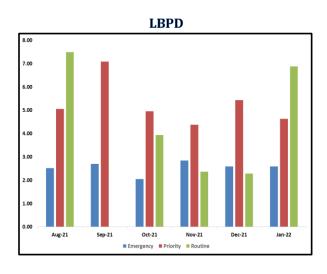
JANUARY 2022

Attachment B

### **Average Incident Response Times**

 $These \ graphs \ show \ how \ long \ it \ takes \ (in \ minutes) \ for \ LAPD, LASD, and \ LBPD \ to \ respond \ to \ Emergency, Priority, and Routine \ calls$ 





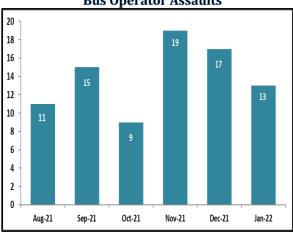
JANUARY 2022

Attachment C

Percentage of Time Spent on the System



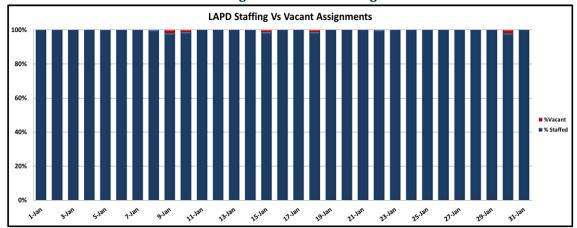


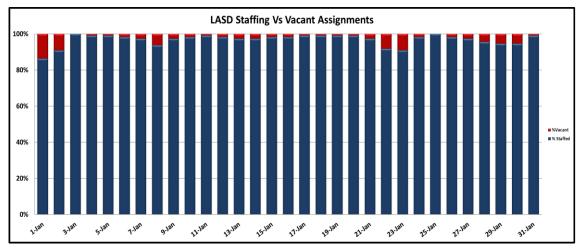


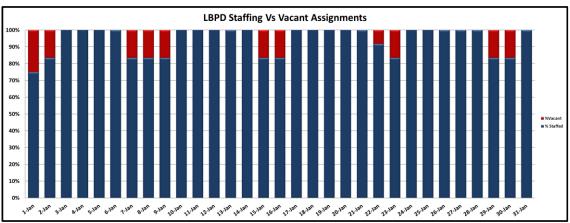
JANUARY 2022

Attachment C

### **Ratio of Staffing Levels vs Vacant Assignments**





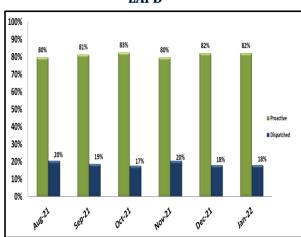


JANUARY 2022

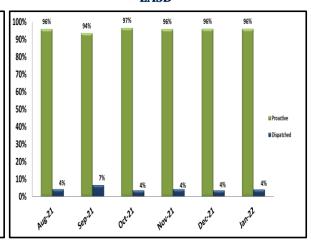
Attachment C

### **Ratio of Proactive vs Dispatched Activity**

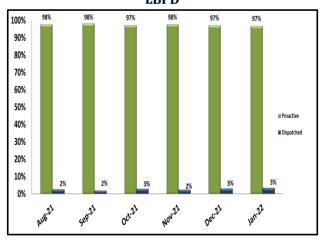




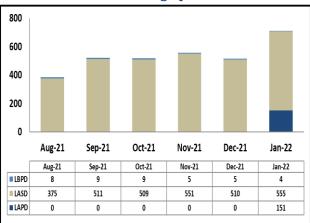
### LASD



### LBPD



### **Grade Crossing Operations**



Grade Crossing Operation Locations January:

- 1. Blue Line Stations (273)
- 2. Expo Line Stations (133)
- 3. Gold Line Stations (304)