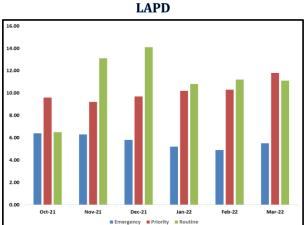
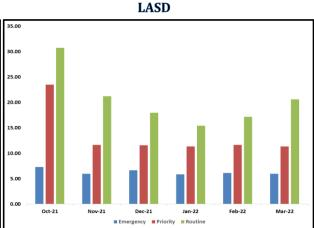
MARCH 2022

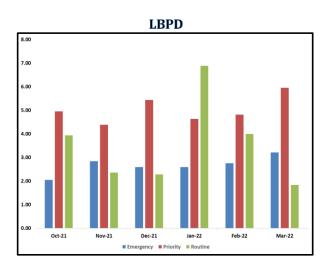
Attachment A

Average Incident Response Times

 $These \ graphs \ show \ how \ long \ it \ takes \ (in \ minutes) \ for \ LAPD, LASD, \ and \ LBPD \ to \ respond \ to \ Emergency, \ Priority, \ and \ Routine \ calls$







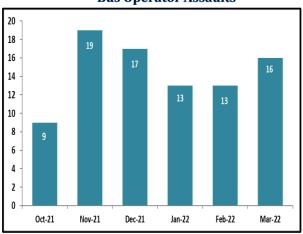
MARCH 2022

Attachment A

Percentage of Time Spent on the System



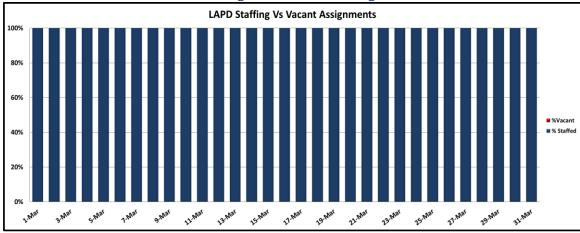
Bus Operator Assaults

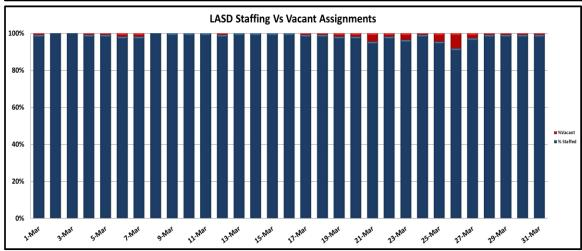


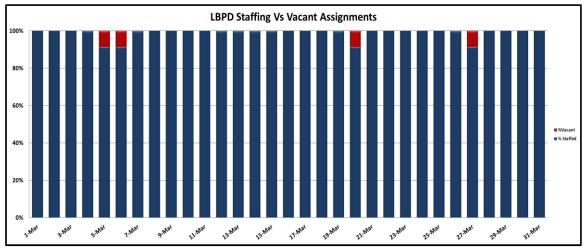
MARCH 2022

Attachment A









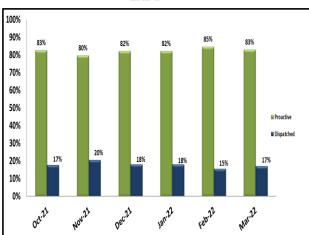
MARCH 2022

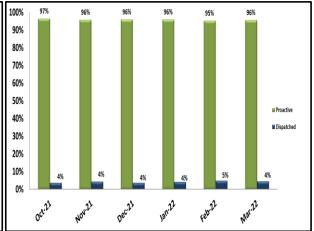
Attachment A

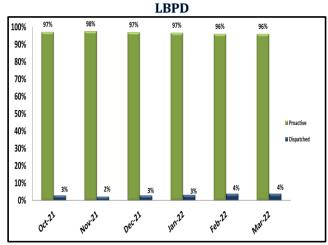
Ratio of Proactive vs Dispatched Activity

LAPD

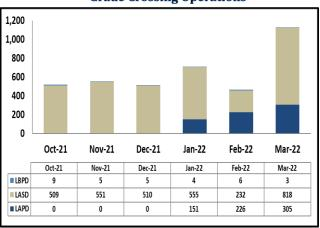
LASD







Grade Crossing Operations



Grade Crossing Operation Locations March:

- Blue Line Stations (186)
- 2. Expo Line Stations (117)
- Gold Line Stations (161)