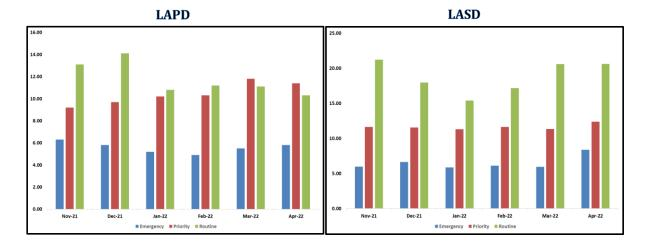
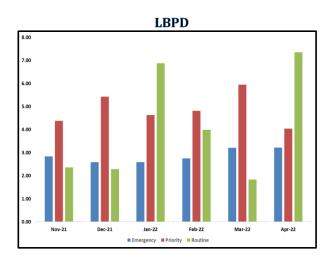
APRIL 2022

Attachment A

Average Incident Response Times

 $These \ graphs \ show \ how \ long \ it \ takes \ (in \ minutes) \ for \ LAPD, LASD, and \ LBPD \ to \ respond \ to \ Emergency, Priority, and Routine \ calls$

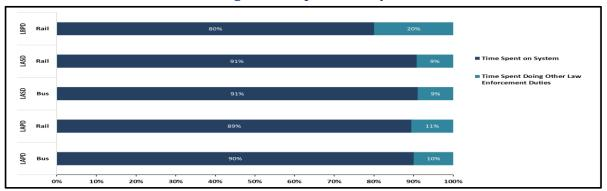




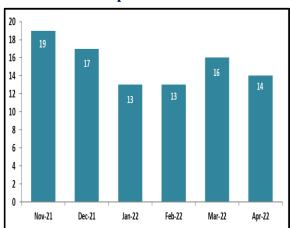
APRIL 2022

Attachment A

Percentage of Time Spent on the System



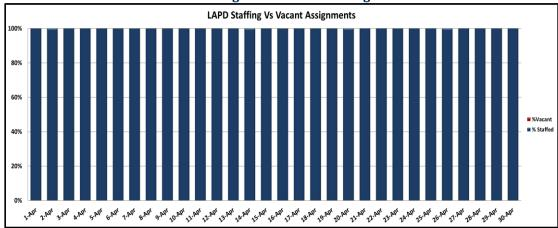
Bus Operator Assaults

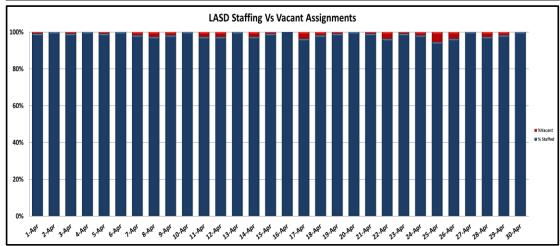


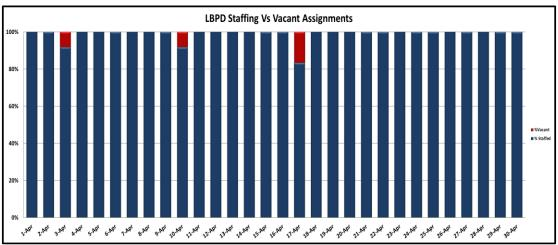
APRIL 2022

Attachment A

Ratio of Staffing Levels vs Vacant Assignments





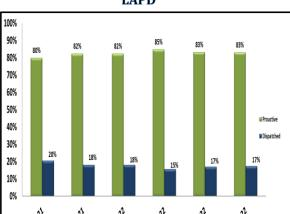


APRIL 2022

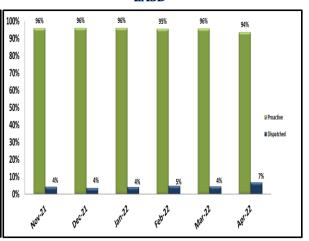
Attachment A

Ratio of Proactive vs Dispatched Activity

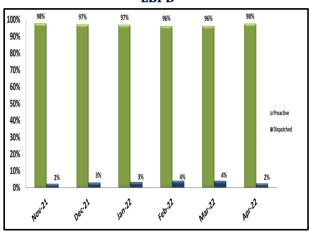




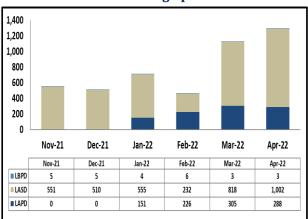
LASD



LBPD



Grade Crossing Operations



Grade Crossing Operation Locations April:

- 1. Blue Line Stations (343)
- 2. Expo Line Stations (239)
- 3. Gold Line Stations (711)