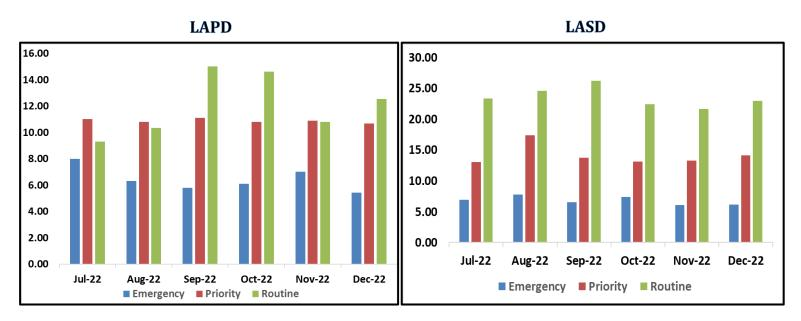


SYSTEM-WIDE LAW ENFORCEMENT OVERVIEW DECEMBER 2022

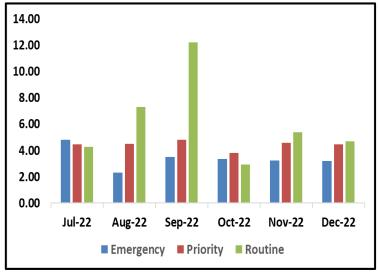
Attachment A

Average Incident Response Times

These graphs show how long it takes (in minutes) for LAPD, LASD, and LBPD to respond to Emergency, Priority, and Routine calls



LBPD





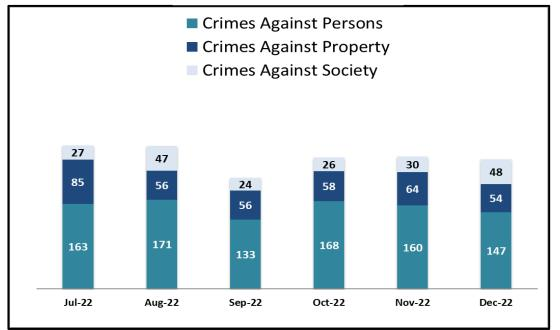
SYSTEM SECURITY & LAW ENFORCEMENT

SYSTEM-WIDE LAW ENFORCEMENT OVERVIEW

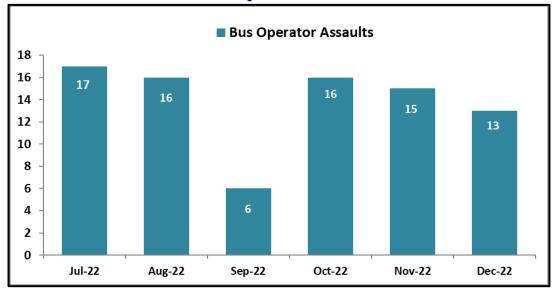
DECEMBER 2022

Attachment A

Total Crimes



Bus Operator Assaults

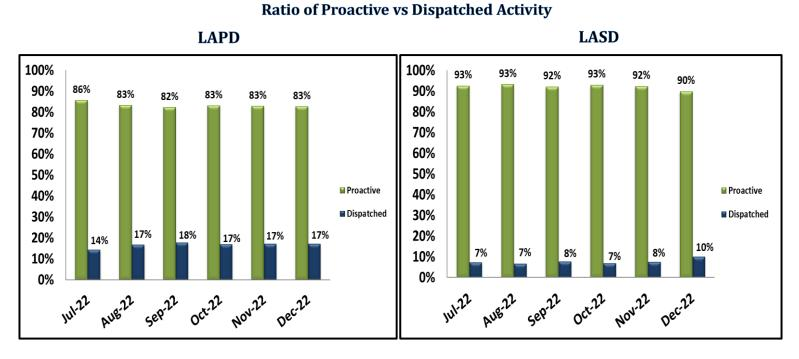




SYSTEM-WIDE LAW ENFORCEMENT OVERVIEW

DECEMBER 2022

Attachment A



97% 98% 97% 97% 98% 98% 100% 90% 80% 70% 60% 50% 40% Proactive 30% Dispatched 20% 10% 3% 3% 2% 2% 2% 3% 0% Decill 111.22 AUEIL SEPIL OCTIL NOVIL

LBPD

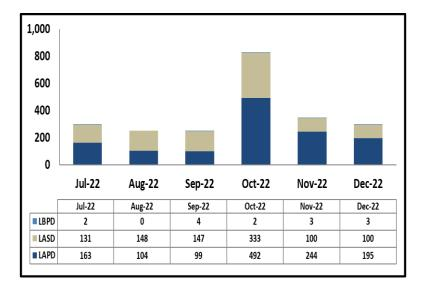


SYSTEM SECURITY & LAW ENFORCEMENT

SYSTEM-WIDE LAW ENFORCEMENT OVERVIEW

DECEMBER 2022

Attachment A



Grade Crossing Operations

Grade Crossing Operation Locations December:

- 1. Blue Line Stations (114)
- 2. Expo Line Stations (146)
- 3. Gold Line Stations (38)