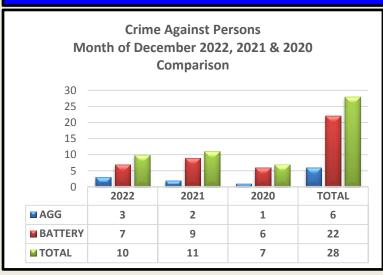


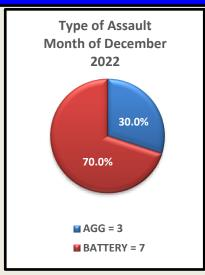
System Security & Law Enforcement

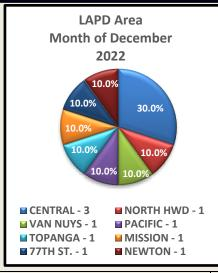
Los Angeles Police Department - Transit Services Division Monthly Bus / Rail Operator Assault Recap Report

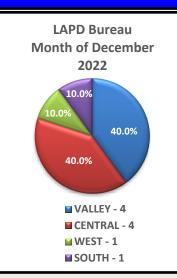












| DATE & TIME | BUS / RAIL# LOCATION | NARRATIVE | SUSP | TRANSIENT AND / OR MENTALLY DISABLED | BARRIER UTILIZED |
|---------------------------|--|---|---------------|---|---------------------|
| 12/02/22 @ 1945 HRS | Orange Line Canoga Station Bus Line # 601 Bus # 4195 | AGG ASSAULT / BRANDISHING Victim exited bus and proceeded to lock the bus door for a restroom brake. Victim heard someone screaming and turned around. Victim observed suspect approach him holding a knife and stated, "I'm going to kill you." Suspect continued to approached victim and pointed the knife directly at victim within 1 foot of victim. Victim pushed suspect, fled towards an MTA bungalow and called PD for assistance. Victim also observed suspect break the glass on the front bus door entrance. Officers arrived and commanded suspect to show his hands. Suspect refused and stated, "shoot me." Additional units arrived at the scene and suspect was taken into custody. INJURIES: No physical injuries but victim was "Too Nervous to Continue." ARREST | M/H 32 YOA | Yes Yes | N/A |
| 12/04/22 @ 0515 HRS | Bus Line # 40 Bus # 5927 LAX Transit Stop 6111 W. 96 th St. | BATTERY Victim advised suspect it was the final stop and he had to exit bus. Suspect became upset and an argument ensued. Victim exited bus and walked towards the restroom. Suspect approached victim and produced a knife (approximately 8 inches) from his jacket and stated, "I'm going to beat your ass." Fearful and in defense of himself, victim pulled out a knife and stated to suspect, "I'm not going to let you kill me." Suspect then retrieved away from victim. INJURIES: None reported. NO ARREST (Victim advised PD he did not want suspect arrested) | M/B 62 YOA | Unkn Unkn | No |

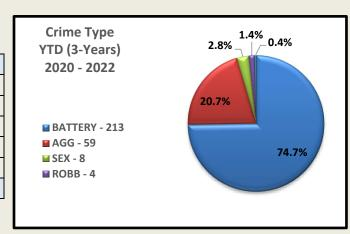
| DATE & TIME | BUS / RAIL# LOCATION | NARRATIVE | SUSP INFO | TRANSIENT AND / OR MENTALLY DISABLED | BARRIER UTILIZED |
|---------------------------|---|---|--|---|---------------------|
| 12/04/22 @ 1225 HRS | Bus Line # 18 Bus # 1874 3 RD St & Hill St. | BATTERY Suspect demanded victim to stop bus and allow her to exit at a non – bus stop location. Victim advised she could only stop at a designated bus stop. Suspect began kicking the bus door and also hitting the plastic barrier. Suspect continued her berate and yelled, "B, pull over, pull over b" Suspect then reached over the plastic barrier and threw a bag at victim followed by suspect punching victim. Victim raised her right arm to shield her face. Victim pulled over and allowed suspect to exit. INJURIES: Victim refused RA transport but was "Too Nervous to Continue." NO ARREST | F/B 24 YOA | Yes Yes | Yes |
| 12/12/22 @ 1425 HRS | Bus Line # 40 Bus # 5665 Adams Bl & Broadway | AGG ASSAULT Suspect entered bus and yelled she was not going to pay fare. Suspect continued to attempt to engage victim in an argument and wanted to fight victim. Victim advised suspect she did not have to pay. Suspect continued her verbal assault and stated she would call her friends and "shoot people on the bus!" Fearful, victim pulled over and parked. Suspect 1 exited bus and walked over to another bus line 33. Victim advised suspect she could not ride the bus and to get off the bus. Suspect turned towards victim and began to assault victim. Suspect punched and scratched victim's face with her fingernails. Suspect then pulled victim's hair, causing victim to fall to the ground. As victim laid on the floor, suspect 2 (previously sat with suspect 1 on the bus) kicked victim multiple times in the ribs and back area. Victim attempted to stand up, suspect 1 struck victim's head w/a closed umbrella causing victim's sunglasses to break. Both suspects fled westbound on Adams towards Hill Street. INJURIES: Victim had visible injuries to her face. Victim had a large contusion to the back of her head and ribs. Victim refused RA transport. NO ARREST | Suspect I F/B 25 YOA & Suspect II M/B 25 YOA | Yes Unkn | No |
| 12/21/22 @ 1005 HRS | Bus Line # 115 Bus # 2044 Manchester & Normandie | BATTERY Suspect entered bus talking to himself and continued to act erratic. Victim believed suspect was possibly under the influence on unknown narcotic. Suspect began to yell at victim stating, "hurry up!" Victim asked suspect to exit bus. Suspect proceeded to exit the front bus door. Suspect then turned around and spat on victim. INJURIES: Spit contact with victim's face and eye. NO ARREST | M/B 30 YOA | Unkn Yes | Unkn |
| 12/23/22 @ 0040 HRS | BLUE LINE 7 th & Metro Center Station | HATE CRIME / BATTERY MTA Security and LAPD conducted a routine sweep. Initially, suspect was asleep when awoken, suspect refused to exit train. Eventually, suspected exited train and dropped to the floor on her own. Victim now outside train closed the train door. Suspect turned around and spat on victim striking victim's hand and pants leg. Suspect then yelled, "F "N" at victim. INJURIES: Spat contact to victim's face. ARREST | F/W 33 YOA | Yes Yes | N/A |

| DATE & TIME | BUS / RAIL# LOCATION | NARRATIVE | SUSP INFO | TRANSIENT AND / OR MENTALLY DISABLED | BARRIER UTILIZED |
|---------------------------|---|--|---------------|---|---------------------|
| 12/28/22 @ 1827 HRS | Bus Line # 70 Bus # 4034 6 th & Grand | BATTERY (MUTUAL COMBAT) Suspect entered bus, paid his fare and began to yell incoherently. Victim asked suspect to lower his voice or exit bus. Suspect continued to yell. Victim exited bus and stood on the sidewalk as he called a supervisor. Suspect followed victim and began to record victim with his cell. Suspect continued to yell incoherently, approached victim and punched victim's chin with a closed fist. In defense, victim slapped suspect. Victim entered bus and attempted to drive away from the location. Suspect prevented victim by standing on the steps on the bus and refusing the leave. Upon PD arrival, suspect demanded a PPA arrest. Victim requested a PPA. Both parties were arrested. INJURIES: None reports | M/H 45 YOA | Unkn Yes | N/A |
| | | ARREST | | | |
| 12/29/22 @ 1525 HRS | Bus Line # 165 Bus # 5400 Vanowen & Van Nuys Blvd | BATTERY Suspect entered bus with his pants down revealing his underwear and with no intent to pay fare. Victim told suspect, "pick up your pants, don't be disrespectful." Suspect replied, "You don't' know what kind of day I have had, I'm 48 years old, I'm grown." Suspect and victim engaged in a verbal argument. Suspect clenched his hand into a fist and struck victim's upper face. In self-defense, victim grabbed victim by his necklace causing it to rip off. Victim then struck suspect 3X with his fist. Suspect exited bus and fled location. INJURIES: Laceration to the left eyebrow, redness to the eyes and scratches and dried blood on the nose. NO ARREST | M/B 48 YOA | Unkn Unkn | No |
| 12/30/22 @ 0130 HRS | Bus Line # 224 Bus # 1311 Olive View Medical Ctr | BATTERY Suspect was advised, end of the line and to exit bus. Suspect exited bus and stood on the sidewalk. Victim exited to take a break when suspect approached victim and mumbled slurred words under his breath. Suspect then struck victim's torso area with both of his fists outstretched. Victim quickly entered the bus and called PD for assistance. Suspect fled location. INJURIES: Victim requested to be seen by company doctor. NFI. NO ARREST: | M/H 50 YOA | Unkn Yes | N/A |
| 12/31/22 @ 1901 HRS | Bus Line # 152 Bus # 1763 Killion & Lankershim Bl | BATTERY Suspect entered bus and asked for a courtesy ride. Victim allowed suspect to enter. Suspect immediately began to argue with another bus patron (Victim 1) escalating into suspect hitting Victim 1's face. Bus Operator (Victim 2) stopped the bus and allowed everyone to exit. Victim 2 confronted suspect and told suspect to stop harassing Victim 1. Suspect raised his hand and struck Victim 2's nose, causing visible injuries. INJURIES: Victim suffered pain on his nose. Victim was provided an ice pack and provided after care instructions. ARREST | M/H 42 YOA | Yes Unkn | N/A |

YTD 3 - Year ending December 31, 2022, Type of Assault & Crime Type Statistical Analysis

| TYPE OF ASSAULT | 2022 | 2021 | DIFF | % CHG | 2021 | 2020 | DIFF | % CHG | TOTAL | % OF TOTAL |
|--|------|------|------|---------|------|------|------|--------|-------|---------------|
| PUNCH / HIT / KICK / PUSH | 58 | 45 | 13 | 28.9% | 45 | 39 | 6 | 15.4% | 142 | 49.8% |
| SPITTING | 30 | 20 | 10 | 50.0% | 20 | 21 | -1 | -4.8% | 71 | 24.9% |
| THREW OBJ / FOOD / LIQUID | 13 | 9 | 4 | 44.4% | 9 | 7 | 2 | 28.6% | 29 | 10.2% |
| BRANDISH / GUN / KNIFE / WEAPON | 9 | 10 | -1 | -10.0% | 10 | 5 | 5 | 100.0% | 24 | 8.4% |
| SEX | 4 | 2 | 2 | 100.0% | 2 | 2 | 0 | 0.0% | 8 | 2.8% |
| PEPPER SPRAY / UNKN SPRAY | 1 | 2 | -1 | -50.0% | 2 | 1 | 1 | 100.0% | 4 | 1.4% |
| FIRE FLAMES | 2 | 0 | 2 | N/C | 0 | 0 | 0 | N/C | 2 | 0.7% |
| URINE / FECES / VOMIT | 2 | 0 | 2 | N/C | 0 | 0 | 0 | N/C | 2 | 0.7% |
| SHOTS FIRED / BULLETS / PELLETS / PAINT BALL / OTH | 1 | 1 | 0 | 0.0% | 1 | 0 | 1 | N/C | 2 | 0.7% |
| KIDNAP | 0 | 1 | -1 | -100.0% | 1 | 0 | 1 | N/C | 1 | 0.4% |
| TOTAL | 120 | 90 | 30 | 33.3% | 90 | 75 | 15 | 20.0% | 285 | 100.0% |

| CRIME TYPE | 2022 | 2021 | DIFF | % CHG | 2021 | 2020 | DIFF | % CHG | TOTAL |
|------------|------|------|------|---------|------|------|------|---------|-------|
| BATTERY | 94 | 62 | 32 | 51.6% | 62 | 57 | 5 | 8.8% | 213 |
| AGG | 19 | 25 | -6 | -24.0% | 25 | 15 | 10 | 66.7% | 59 |
| SEX | 4 | 2 | 2 | 100.0% | 2 | 2 | 0 | 0.0% | 8 |
| ROBB | 3 | 0 | 3 | N/C | 0 | 1 | -1 | -100.0% | 4 |
| KID | 0 | 1 | -1 | -100.0% | 1 | 0 | 1 | N/C | 1 |
| TOTAL | 120 | 90 | 30 | 33.3% | 90 | 75 | 15 | 20.0% | 285 |

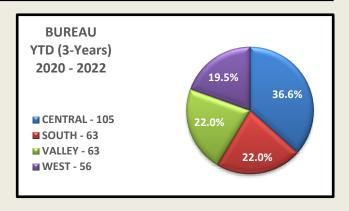


YTD 3-Years ending December 31, 2022, Area Statistical Analysis

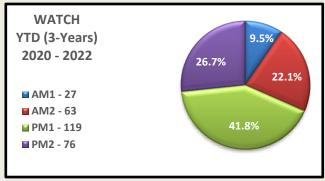
| LAPD AREA | 2022 | 2021 | DIFF | % CHG | 2021 | 2020 | DIFF | % CHG | TOTAL | % OF TOTAL |
|-------------|------|------|------|--------|------|------|------|---------|-------|---------------|
| CENTRAL | 20 | 19 | 1 | 5.3% | 19 | 11 | 8 | 72.7% | 50 | 17.5% |
| OLYMPIC | 12 | 2 | 10 | 500.0% | 2 | 12 | -10 | -83.3% | 26 | 9.1% |
| SOUTHWEST | 8 | 8 | 0 | 0.0% | 8 | 8 | 0 | 0.0% | 24 | 8.4% |
| 77TH STREET | 10 | 5 | 5 | 100.0% | 5 | 7 | -2 | -28.6% | 22 | 7.7% |
| NEWTON | 13 | 3 | 10 | 333.3% | 3 | 3 | 0 | 0.0% | 19 | 6.7% |
| NORTHEAST | 8 | 4 | 4 | 100.0% | 4 | 4 | 0 | 0.0% | 16 | 5.6% |
| NORTH HWD | 4 | 6 | -2 | -33.3% | 6 | 3 | 3 | 100.0% | 13 | 4.6% |
| VAN NUYS | 4 | 5 | -1 | -20.0% | 5 | 3 | 2 | 66.7% | 12 | 4.2% |
| HOLLYWOOD | 5 | 4 | 1 | 25.0% | 4 | 2 | 2 | 100.0% | 11 | 3.9% |
| SOUTHEAST | 2 | 3 | -1 | -33.3% | 3 | 5 | -2 | -40.0% | 10 | 3.5% |
| RAMPART | 4 | 5 | -1 | -20.0% | 5 | 1 | 4 | 400.0% | 10 | 3.5% |
| DEVONSHIRE | 3 | 3 | 0 | 0.0% | 3 | 3 | 0 | 0.0% | 9 | 3.2% |
| WEST VALLEY | 6 | 2 | 4 | 200.0% | 2 | 1 | 1 | 100.0% | 9 | 3.2% |
| HOLLENBECK | 3 | 4 | -1 | -25.0% | 4 | 2 | 2 | 100.0% | 9 | 3.2% |
| MISSION | 5 | 0 | 5 | N/C | 0 | 3 | -3 | -100.0% | 8 | 2.8% |
| WILSHIRE | 3 | 5 | -2 | -40.0% | 5 | 0 | 5 | N/C | 8 | 2.8% |
| HARBOR | 1 | 2 | -1 | -50.0% | 2 | 4 | -2 | -50.0% | 7 | 2.5% |
| TOPANGA | 2 | 5 | -3 | -60.0% | 5 | 0 | 5 | N/C | 7 | 2.5% |
| WEST LA | 3 | 2 | 1 | 50.0% | 2 | 1 | 1 | 100.0% | 6 | 2.1% |
| FOOTHILL | 2 | 1 | 1 | 100.0% | 2 | 2 | 0 | 0.0% | 5 | 1.8% |
| PACIFIC | 2 | 2 | 0 | 0.0% | 2 | 0 | 2 | N/C | 4 | 1.4% |
| TOTAL | 120 | 90 | 30 | 33.3% | 90 | 75 | 15 | 20.0% | 285 | 100.0% |

3 Year YTD ending s November 30, 2022, Bureau, Watch and Day of Week Statistical Analysis

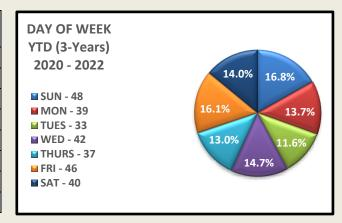
| BUREAU | 2022 | 2021 | DIFF | % CHG | 2021 | 2020 | DIFF | % CHG | TOTAL |
|---------|------|------|------|-------|------|------|------|--------|-------|
| CENTRAL | 48 | 35 | 13 | 37.1% | 35 | 21 | 14 | 66.7% | 104 |
| SOUTH | 21 | 18 | 3 | 16.7% | 18 | 24 | -6 | -25.0% | 63 |
| VALLEY | 26 | 22 | 4 | 18.2% | 22 | 15 | 7 | 46.7% | 63 |
| WEST | 25 | 15 | 10 | 66.7% | 15 | 15 | 0 | 0.0% | 55 |
| TOTAL | 120 | 90 | 30 | 33.3% | 90 | 75 | 15 | 20.0% | 285 |



| WATCH | 2022 | 2021 | DIFF | % CHG | 2021 | 2020 | DIFF | % CHG | TOTAL |
|-------|------|------|------|--------|------|------|------|--------|-------|
| AM1 | 11 | 11 | 0 | 0.0% | 11 | 5 | 6 | 120.0% | 27 |
| AM2 | 24 | 28 | -4 | -14.3% | 28 | 11 | 17 | 154.5% | 63 |
| PM1 | 54 | 30 | 24 | 80.0% | 30 | 35 | -5 | -14.3% | 119 |
| PM2 | 31 | 21 | 10 | 47.6% | 21 | 24 | -3 | -12.5% | 76 |
| TOTAL | 120 | 90 | 30 | 33.3% | 90 | 75 | 15 | 20.0% | 285 |



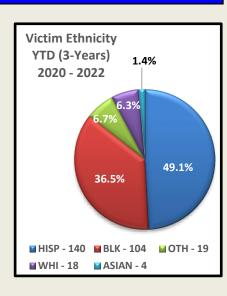
| DAY OF | | | | | | | | | |
|--------|------|------|------|--------|------|------|------|--------|-------|
| WEEK | 2022 | 2021 | DIFF | % CHG | 2021 | 2020 | DIFF | % CHG | TOTAL |
| SUN | 19 | 17 | 2 | 11.8% | 17 | 12 | 5 | 41.7% | 48 |
| MON | 15 | 15 | 0 | 0.0% | 15 | 9 | 6 | 66.7% | 39 |
| TUES | 13 | 12 | 1 | 8.3% | 12 | 8 | 4 | 50.0% | 33 |
| WED | 14 | 12 | 2 | 16.7% | 12 | 16 | -4 | -25.0% | 42 |
| THURS | 16 | 11 | 5 | 45.5% | 11 | 10 | 1 | 10.0% | 37 |
| FRI | 21 | 13 | 8 | 61.5% | 13 | 12 | 1 | 8.3% | 46 |
| SAT | 22 | 10 | 12 | 120.0% | 10 | 8 | 2 | 25.0% | 40 |
| TOTAL | 120 | 90 | 30 | 33.3% | 90 | 75 | 15 | 20.0% | 285 |



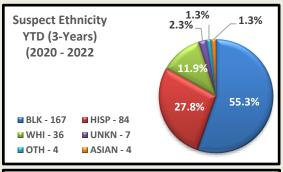
3 Year YTD, ending November 30, 2022 Victim & Suspect (Gender & Ethnicity) Demographics - Statistical Analysis

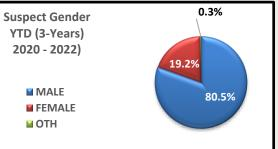
| VICTIM DEMOGRAPHICS | | | | | | | | | | | | | |
|---------------------------|-------|------|------|-------|-------|-------|-------|-------|------|-------|--------|--|--|
| | | | MALE | | | | | | | | | | |
| YEAR | BLK | ОТН | WHI | ASIAN | TOTAL | BLK | TOTAL | TOTAL | | | | | |
| 2022 | 19 | 7 | 4 | 3 | 74 | 28 | 17 | 1 | 0 | 46 | 120 | | |
| 2021 | 11 | 8 | 4 | 0 | 53 | 19 | 17 | 1 | 0 | 37 | 90 | | |
| 2020 | 10 | 3 | 6 | 1 | 45 | 17 | 10 | 2 | 1 | 30 | 75 | | |
| TOTAL | 40 | 18 | 14 | 4 | 172 | 63 | 44 | 4 | 1 | 113 | 285 | | |
| % of (3-Year) TOTAL | 14.0% | 6.3% | 4.9% | 1.4% | 60.4% | 22.1% | 15.4% | 1.4% | 0.4% | 39.6% | 100.0% | | |





| | SUSPECT DEMOGRAPHICS | | | | | | | | | | | | | | |
|------------|----------------------|-------|-------|------|-------|------|-------|-------|------|------|------|------|-------|-------|--------|
| VEADC | | | | MALE | | | | | | FEN | /ALE | | | Х | TOTAL |
| YEARS | BLK | HISP | WHI | UNKN | ASIAN | ОТН | TOTAL | BLK | HISP | WHI | ОТН | UNKN | TOTAL | TOTAL | TOTAL |
| 2022 | 55 | 29 | 12 | 3 | 2 | 0 | 101 | 17 | 2 | 2 | 1 | 1 | 23 | 1 | 125 |
| 2021 | 36 | 26 | 12 | 1 | 1 | 1 | 77 | 13 | 2 | 2 | 0 | 0 | 17 | 0 | 94 |
| 2020 | 33 | 21 | 7 | 1 | 1 | 2 | 65 | 13 | 4 | 1 | 0 | 0 | 18 | 0 | 83 |
| TOTAL | 124 | 76 | 31 | 5 | 4 | 3 | 243 | 43 | 8 | 5 | 1 | 1 | 58 | 1 | 302 |
| % of | | | | | | | | | | | | | | | |
| (3 - Year) | 41.1% | 25.2% | 10.3% | 1.7% | 1.3% | 1.0% | 80.5% | 14.2% | 2.6% | 1.7% | 0.3% | 0.3% | 19.2% | 0.3% | 100.0% |
| TOTAL | | | | | | | | | | | | | | | |





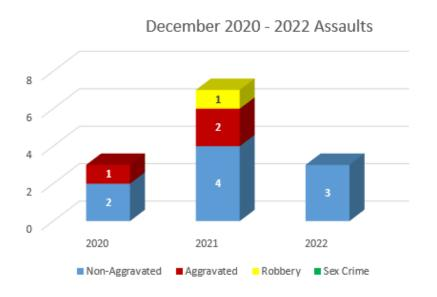


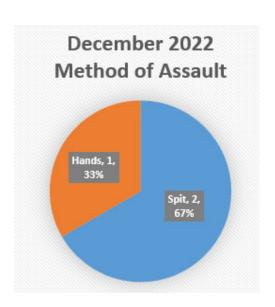
Monthly Bus/Rail Operator Assault Report



December 2022

December Bus/Rail Operator Assaults





In December, there were three non-aggravated assaults with 1 arrest.

| Date | Time | Line | Bus # | Narrative | Barrier |
|------------|-------|------|-------|--|---------|
| | | | | Maywood 12/6 2116hrs | |
| 12/6/2022 | 21:16 | 108 | 5768 | Sus FH spit on bus op over fare | Yes |
| | | | | West Hollywood 12/9 2040hrs | |
| 12/9/2022 | 20:40 | 217 | 1640 | Sus MB/38yrs arrested for spitting on bus op. Sus drunk/disorderly | Yes |
| | | | | Compton 12/29 1945hrs | |
| 12/29/2022 | 20:00 | 53 | 1717 | Sus punched bus op when bus op told sus bus was out of service | Yes |

^{*}B (NU): Barrier installed, not used; N/A (o): Not applicable, assault occurred outside of barrier

Year to Date Assaults





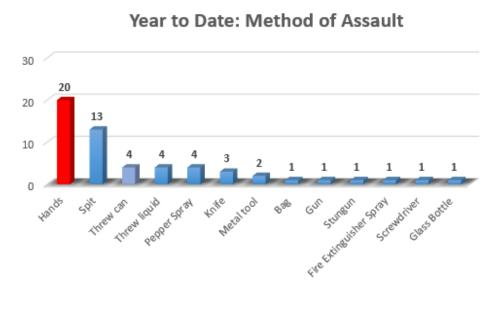
Solve Rate

| Туре | Unsolved | Solved | Total | % Solved |
|------------------------|----------|--------|-------|----------|
| Aggravated Assault | 11 | 11 | 22 | 50.0% |
| Non-Aggravated Assault | 18 | 15 | 33 | 45.5% |
| Robbery | | | 0 | #DIV/0! |
| Sex Crime | | 1 | 1 | 100.0% |
| Total | 29 | 27 | 56 | 48.2% |

48% of assaults have been solved. The most frequent method of assault has been using hands.

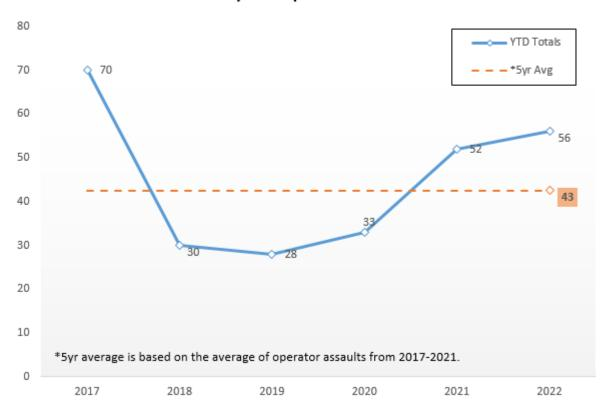
Top Reasons for Assault

| Reason | Count |
|------------------------|-------|
| Other | 15 |
| Fare | 7 |
| No Reason | 7 |
| Disorderly | 6 |
| Out of service | 4 |
| Mentally ill | 3 |
| Mask | 2 |
| Policy/drink | 2 |
| Sex | 1 |
| Missed stop | 1 |
| Passenger Pass Up | 1 |
| Mutual combat | 1 |
| Other/Vehicle accident | 1 |
| Mask/Fare | 1 |
| Accident | 1 |
| Policy/Food | 1 |
| Demand Stop | 1 |
| Policy/Stroller | 1 |
| Grand Total | 56 |



Year to Date Assaults CONTINUED

Bus/Rail Operator Assaults

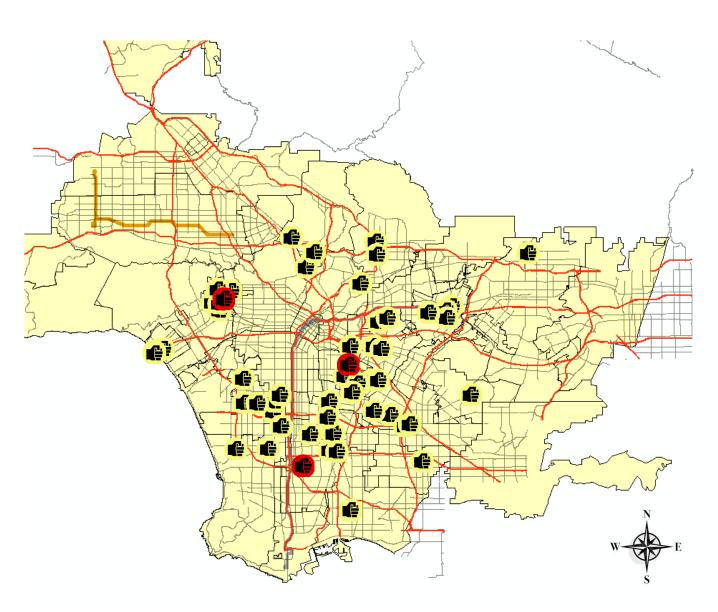


Prior to July 1st 2017, LASD patrolled the entire Metro system.

| Barrier/No Barrier | Count |
|------------------------------------|-------|
| Not reported | 0 |
| No Barrier/Monitor | 0 |
| Operator assaulted outside barrier | 13 |
| Barrier (Not Used) | 0 |
| Barrier Used | 43 |
| Grand Total | 56 |

Of the 56 incidents reported this year, 13 occurred outside the barrier. In 43 incidents, the barrier was used.

Map of 2022 Bus/Rail Operator Assaults





Bus Sector and Line Statistics - YTD

| Sector | Count |
|-----------------------------|-------|
| South Bus Gateway | 17 |
| South Bus Southbay | 15 |
| North Bus Westside | 7 |
| North Bus San Gabriel | 6 |
| North Bus San Fernando | 3 |
| North Bus El Monte Terminal | 3 |
| North Rail Expo | 2 |
| South Rail Green | 1 |
| North Bus Silver | 1 |
| North Rail Gold | 1 |
| Grand Total | 56 |

| Line | Count |
|--------|-------|
| L18 | 3 |
| L260 | 3 |
| L207 | 3 |
| L108 | 3 |
| L70 | 3 |
| L111 | 3 |
| L4 | 3 |
| L258 | 2 |
| L53 | 2 |
| L287 | 2 |
| L204 | 2 |
| L117 | 2 |
| L210 | 2 |
| E Line | 2 |
| L217 | 2 |
| L60 | 2 |
| L105 | 1 |
| L Line | 1 |
| L256 | 1 |
| L120 | 1 |

FH Transit

1

1

