First-last mile environmental lifecycle assessment of multimodal transit in Los Angeles

CHRISTOPHER G. HOEHNE – DOCTORAL STUDENT

MIKHAIL V. CHESTER – ASSOCIATE PROFESSOR

CIVIL, ENVIRONMENTAL, & SUSTAINABLE ENGINEERING

ARIZONA STATE UNIVERSITY

Outline

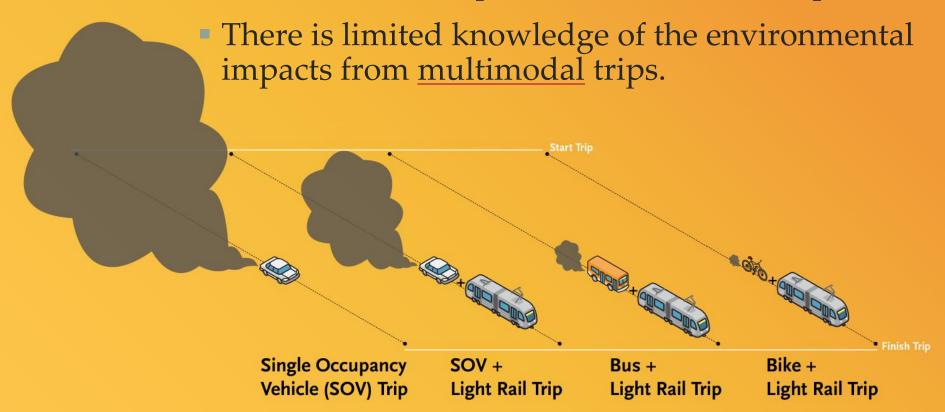
- Project motivation
- Project overview and scope
- Project methodology & data
- Life cycle impacts (per passenger mile)
- Multimodal impacts (per passenger trip)
- Reducing 10% of system GHG impacts





Motivation in transportation

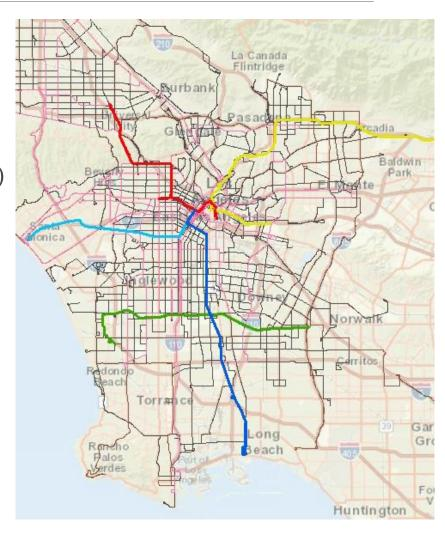
There is a strong understanding of the environmental impacts from <u>unimodal</u> trips.



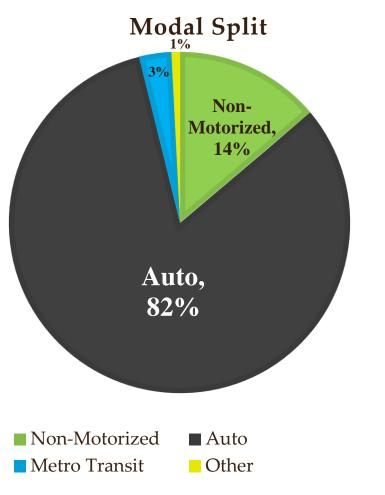
 Very limited knowledge of impacts from automobile access and egress with transit.

Project Overview

- Assess impacts generated from 10 LA transit systems and LA automobiles.
- Transit systems included:
 - Metro Light Rail Transit (LRT, 4 lines)
 - Metro Heavy Rail Transit (HRT, 1 line)
 - Commuter Rail Transit (CRT, 1 line)
 - Metro Local Bus
 - Metro Rapid Bus
 - Metro Express Bus
 - Bus Rapid Transit (BRT, 1 line)
- LA Auto:
 - 25 MPG sedan

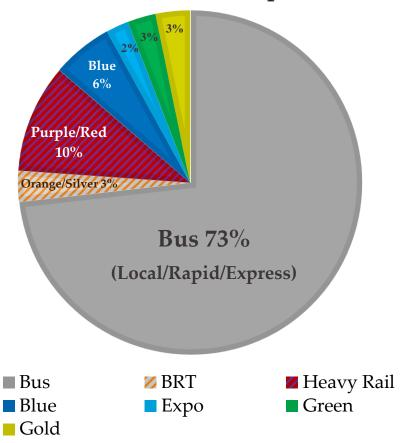


Modal Split in LA



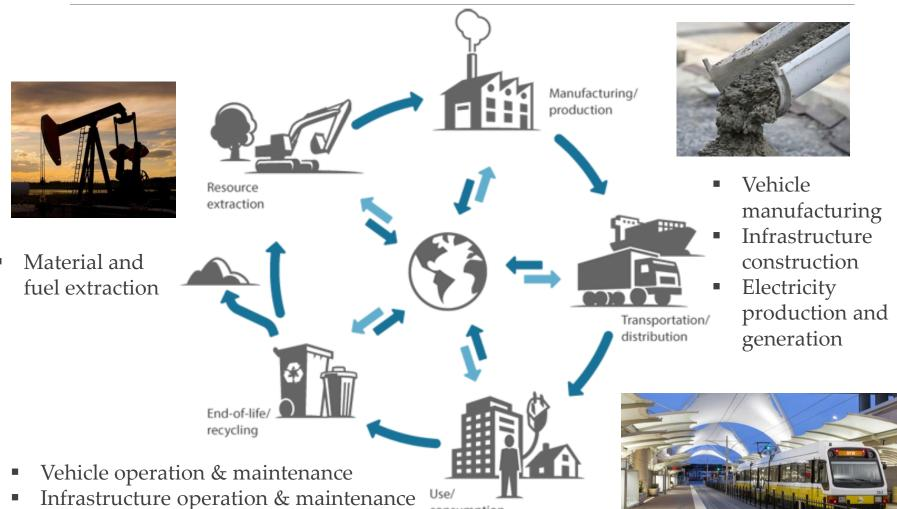
Estimate via California Household Travel Survey (Caltrans, 2013)





Estimate via LA Metro boardings (LA Metro, 2016)

Life-Cycle Assessment Scope



© Hydro-Québec

consumption



Data & Tools

Trip data:

- California Household Travel Survey (CHTS, 2012-13)
- LA Metro On-board Surveys (2013 current)

Transit operational data:

- Ridership & Operation Reports (2013 current)
- Engineering design documents, Google Earth

Life-cycle Modeling:

- Modeling tools including SimaPro, GREET, CiRN-LCA, and other components
- EcoInvent and EIOLCA database and empirical studies







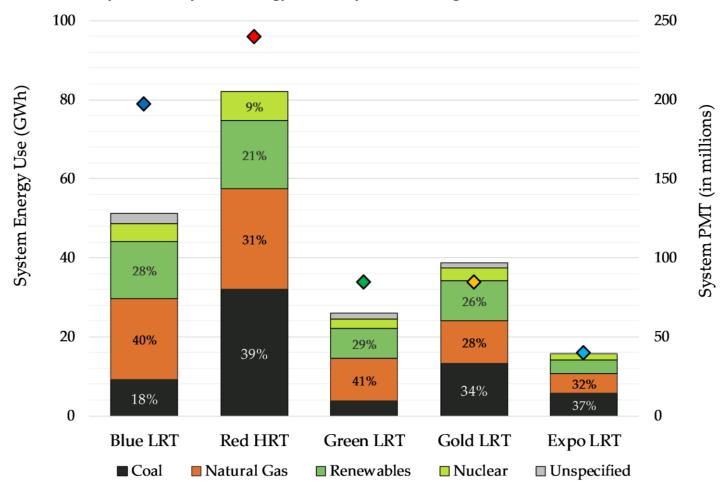






LA Metro Rail Energy Use

Yearly LA Rail System Energy Use vs System Passenger Miles Traveled (PMT)

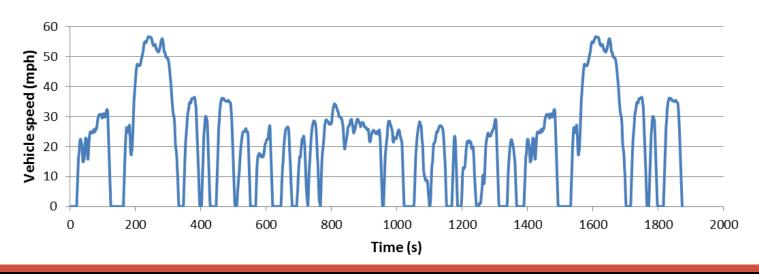


* Reflects 2013-2014 data



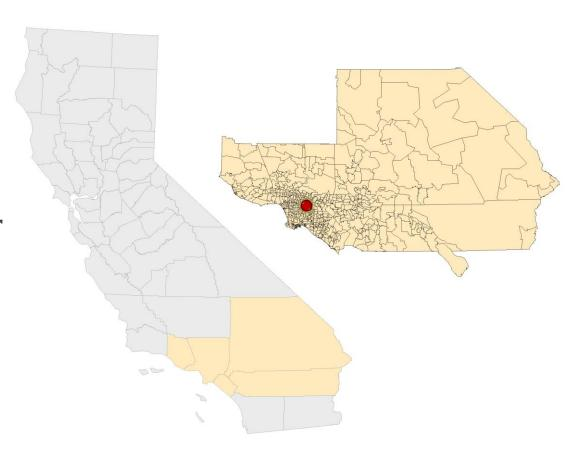
Bus & Metrolink Drive Cycles

- Local, Express, and Rapid Bus drive cycles were estimated by matching similar empirically tested cycles in similar buses (excluding Orange BRT).
- Estimated system fuel consumption (based on mileage)
 was 4% lower for buses, and 7% lower than locomotives.
- Metrolink drive cycles developed from similar locomotive operation impacts from Fritz (1994).

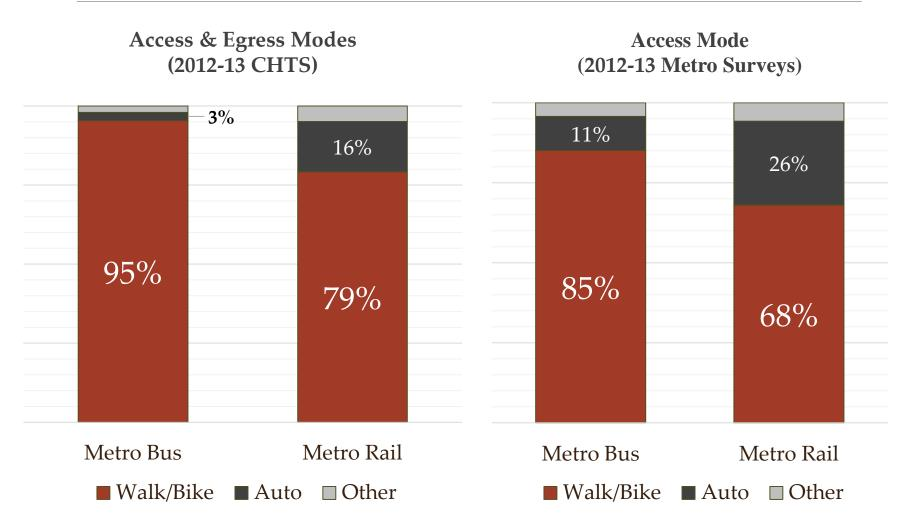


Trip Characteristics (CHTS)

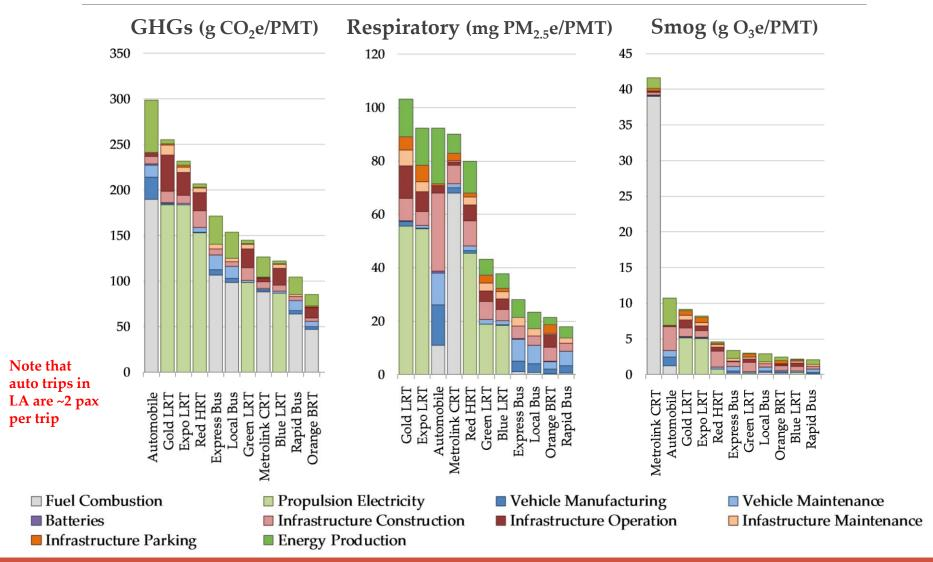
- Trip characteristics determined for each region/transit system.
- Aggregation at the zip code level, over 900 sub-regions.
- Auto trips are shorter distance than transit for same ODs.



Transit Access & Egress in LA



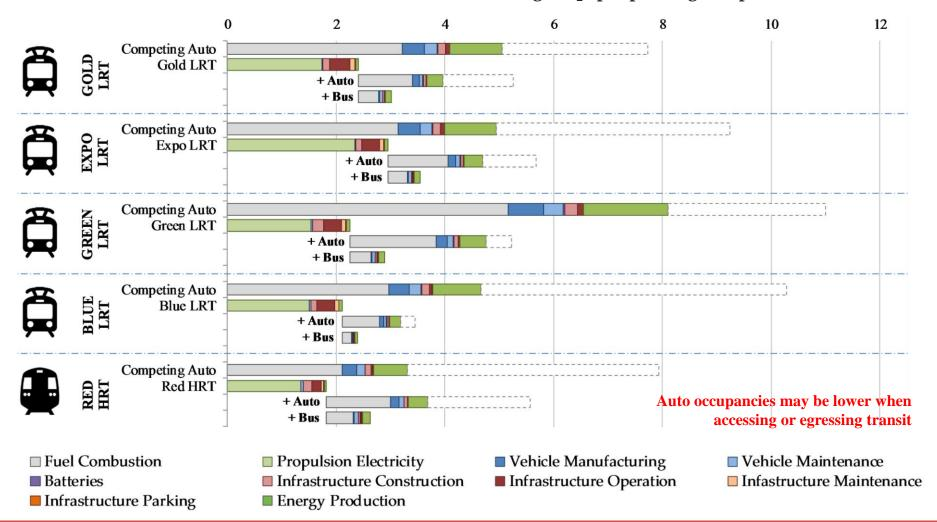
Per Passenger-mile Impacts





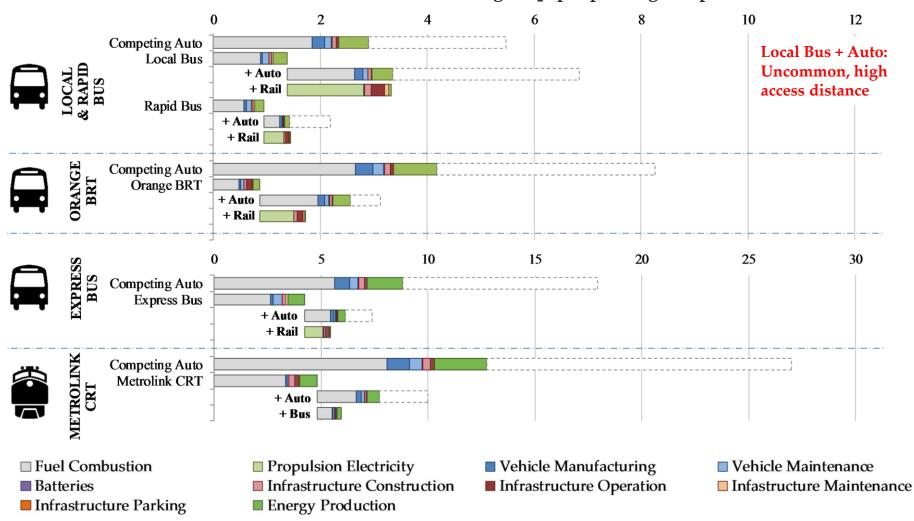
GHGs per Passenger-Trip

GREENHOUSE GAS EMISSIONS (kg CO₂e per passenger trip)



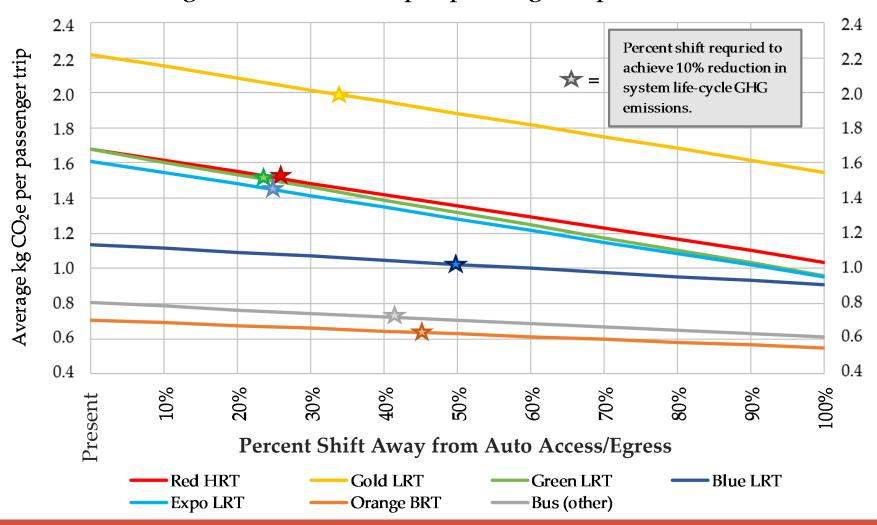
GHGs per Passenger-Trip

GREENHOUSE GAS EMISSIONS (kg CO₂e per passenger trip)



Reducing 10% of GHG Impacts

Average GHG emissions per passenger trip vs auto shift





la.transportationlca.org

REPORT and DATA



chris.hoehne@asu.edu

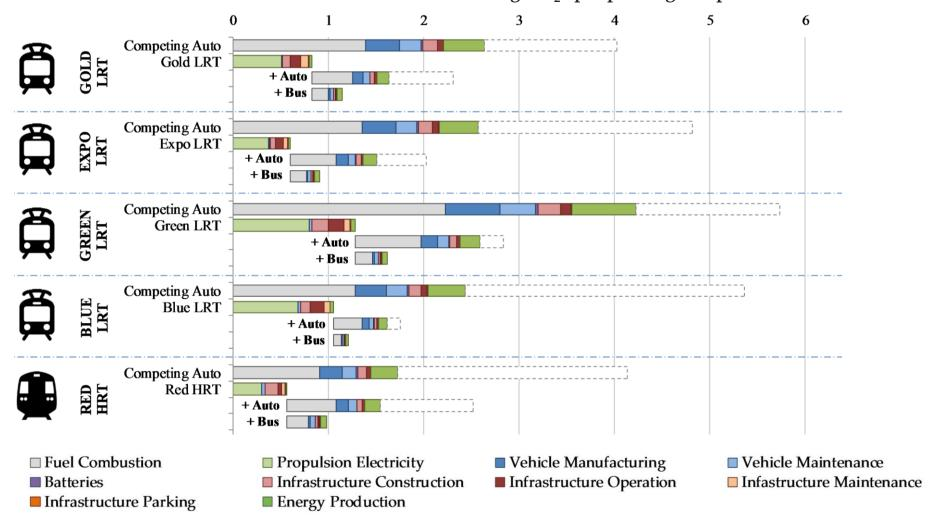


in /in/chrishoehne

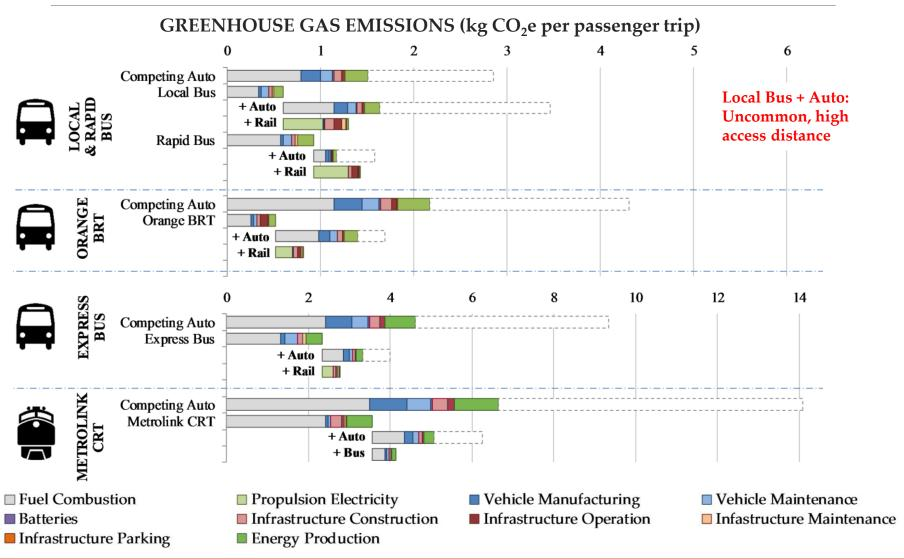
Life Cycle Grouping	Automobiles/Buses	Rail
Vehicle		
Manufacturing	Vehicle ManufacturingBattery ManufacturingTransport to Point of Sale	■ Train ■ Transport to Point of Sale
Operation	PropulsionIdling	PropulsionIdling
Maintenance	Typical MaintenanceTire ReplacementBattery Replacement	Typical Train MaintenanceTrain CleaningFlooring Replacement
Infrastructure		
Construction	■ Roadway	■ Track ■ Station
Operation	■ Roadway Lighting ■ Herbicide Use	 Track, Station, and Parking Lighting Herbicide Use Train Control Miscellaneous (Escalators, Equipment)
Maintenance	■ Roadway Maintenance	■ Track and Station Maintenance
Parking	■ Curbside Parking	■ Dedicated Parking
Energy Production		
Extraction, Processing, & Distribution	Gasoline/Diesel/Natural Gas Extraction, Processing, & Distribution	 Raw Fuel Extraction and Processing, Electricity Generation, Transmission & Distribution

GHGs per Passenger-Trip (LT)

GREENHOUSE GAS EMISSIONS (kg CO₂e per passenger trip)



GHGs per Passenger-Trip (LT)





Local vs Remote Impacts Per Passenger Trip

