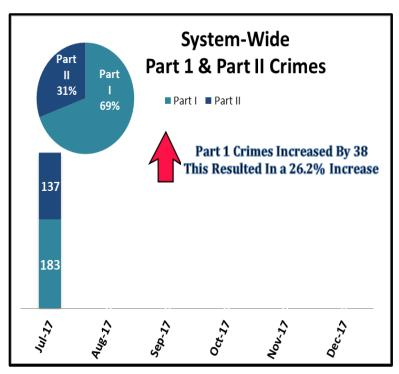
METRO'S SYSTEM-WIDE LAW ENFORCEMENT OVERVIEW

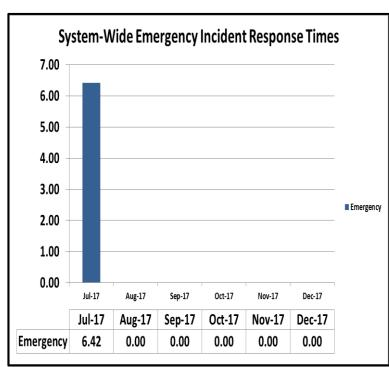
JULY 2017

Attachment A

System Wide Part I & Part II Crimes

Average Emergency Response Times





Comparing part 1 crimes from the same period last year, there were 145 part 1 crimes, which is a 26.2% increase from last year. Comparing part 2 crimes, there were 144 part 2 crimes, which is a 4.8% decrease

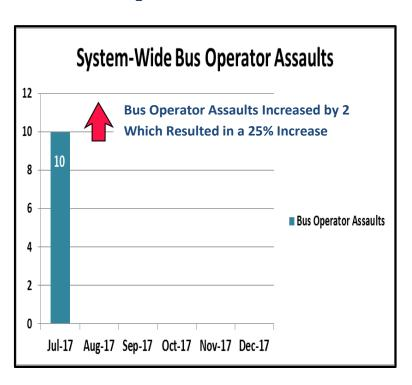
For the month of July, the system-wide emergency response time was 6.42 minutes

METRO'S SYSTEM-WIDE LAW ENFORCEMENT OVERVIEW

JULY 2017

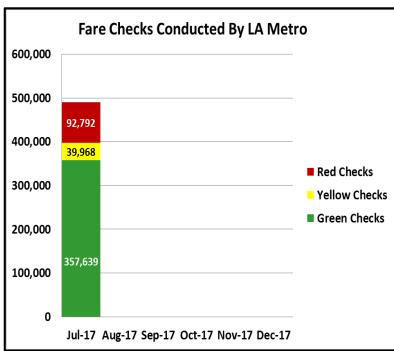
Attachment A

Bus Operator Assaults



For the month of July, there were a total of 10 Bus Operator Assaults. Comparing the Bus Operator Assaults from the same period last year, there were 8 Operator Assaults, which is a 25% increase

Fare Compliance



Red Checks- Occurs when a patron fails to TAP during their trip

Yellow Checks- Occurs when a patron fails to TAP at a transfer point

Green Checks- Occurs when a patron has valid fare and has tapped at all locations