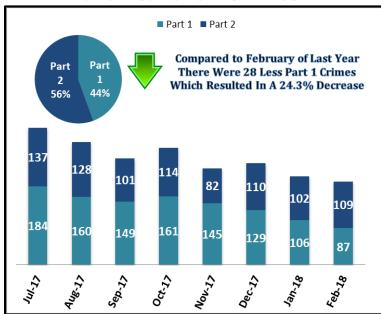
SYSTEM-WIDE LAW ENFORCEMENT OVERVIEW

FEBRUARY 2018

Attachment A

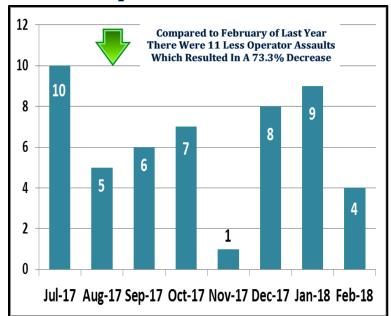
Part 1 & Part 2 Crimes



For the month of February 2018, Part 1 crime activity is down by 24.3% system-wide compared to the same period last year. In a monthly contrast, there were 19 less Part 1 crimes in February than in January, resulting in an 18% decrease.

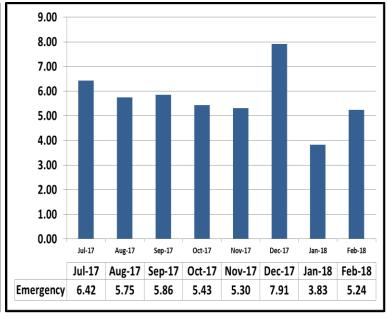
Part 2 crime activity is up 12.4% system-wide compared to the same period last year. In a monthly contrast, there were 6 more Part 2 crimes in February than in January, resulting in a 7% increase.

Bus Operator Assaults



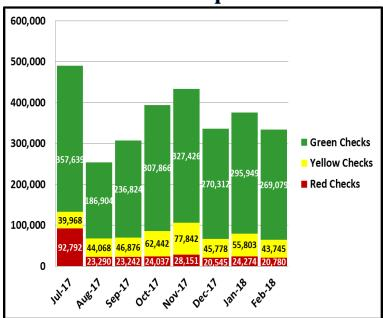
There were a total of 4 Bus Operator Assaults. Comparing the Bus Operator Assaults from the same period last year, there were 15 Operator Assaults last year resulting in a 73.3% decrease.

Average Emergency Response Times



Average emergency response times were 5.24 mins.

Fare Compliance



Green Checks- Occurs when a patron has valid fare
Yellow Checks- Occurs when a patron has valid fare, but did not tap
at transfer station

Red Checks- Occurs when a patron has invalid fare