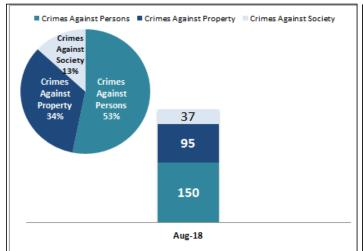
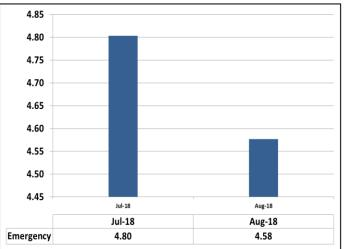
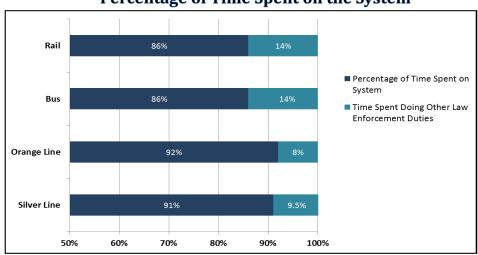
Crimes Against Persons, Property, and Society



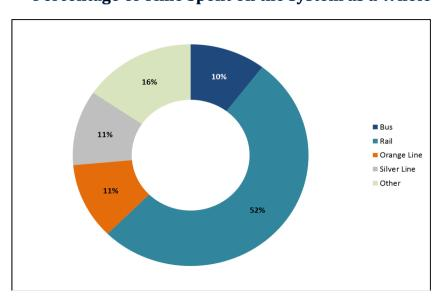
Average Emergency Response Times



Percentage of Time Spent on the System

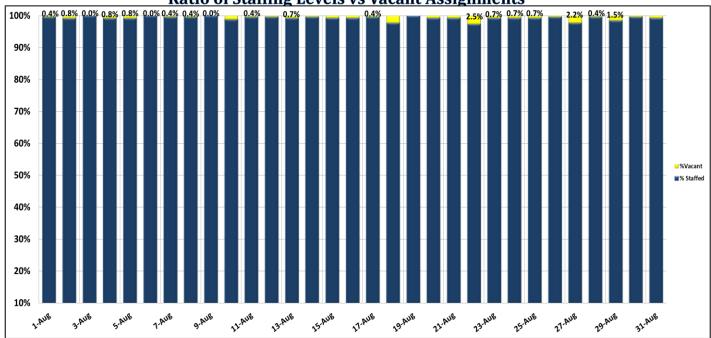


Percentage of Time Spent on the System as a Whole

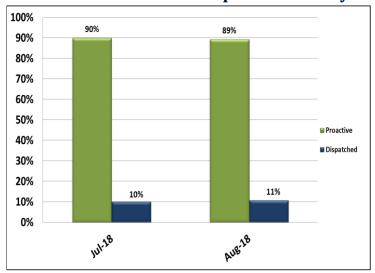


Key Performance Indicators August 2018

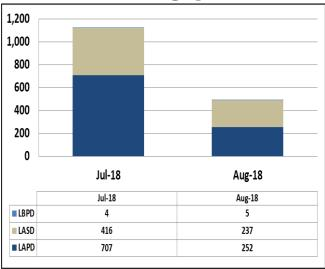
Ratio of Staffing Levels vs Vacant Assignments



Ratio of Proactive vs Dispatched Activity



Grade Crossing Operations



Grade Crossing Operation Locations August:

- 1. Blue Line Stations (141)
- 2. Expo Line Stations (135)
- 3. Gold Line Stations (218)