Los Angeles County Metropolitan Transportation Authority

# December 2018 Transit Policing Performance Summary

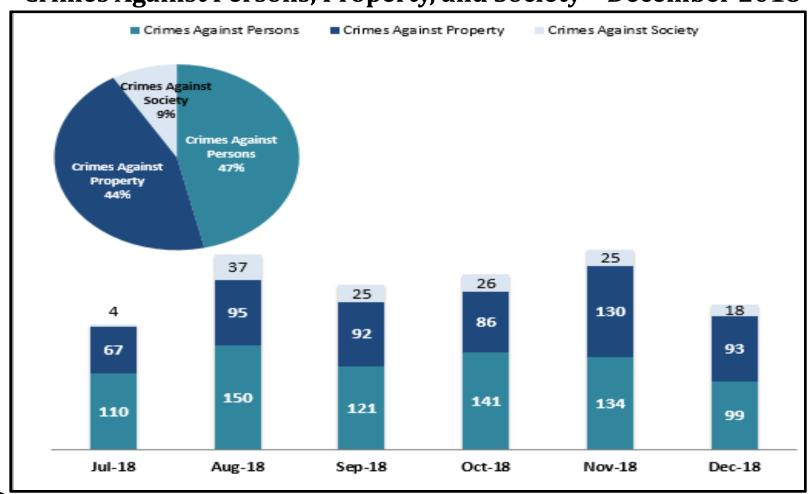
February 21, 2019 Operations, Safety and Customer Experience Committee



	2017	2018
	December	December
CRIMES AGAINST PERSONS	December	December
Homicide	0	0
Rape	1	4
Robbery	35	22
Aggravated Assault	21	19
Aggravated Assault on Operator	0	1
Battery	66	38
Battery Rail Operator	8	4
Sex Offenses	16	11
SUB-TOTAL	147	99
CRIMES AGAINST PROPERTY		
Burglary	1	0
Larceny	68	72
Bike Theft	7	9
Motor Vehicle Theft	3	4
Arson	0	0
Other	0	2
Vandalism	15	6
SUB-TOTAL	94	93
CRIMES AGAINST SOCIETY		
	5	5
Weapons Narcotics	4	9
	1	4
Trespassing SUB-TOTAL	10	18
TOTAL	251	
TOTAL	251	210
ENFORCEMENT EFFORTS		
Arrests	181	223
Citations	1,840	2,007
Fare Checks	336,635	180,320
Calls for Service	1,447	866

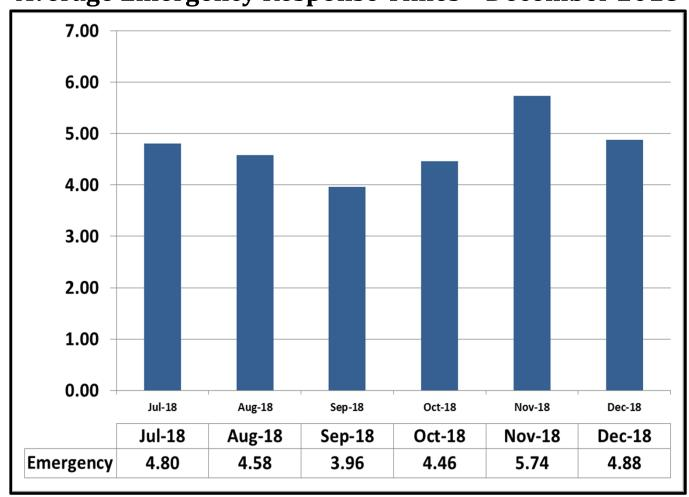


#### **Crimes Against Persons, Property, and Society - December 2018**



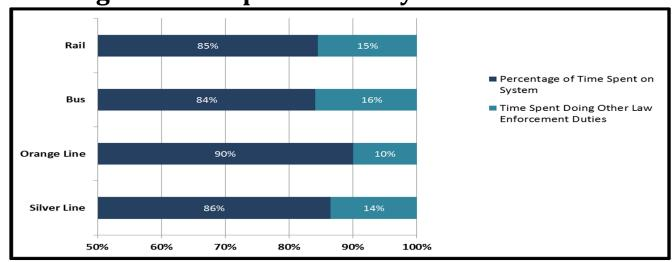


#### **Average Emergency Response Times - December 2018**

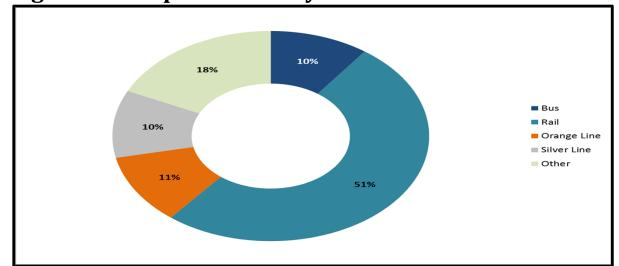




**Percentage of Time Spent on the System - December 2018** 

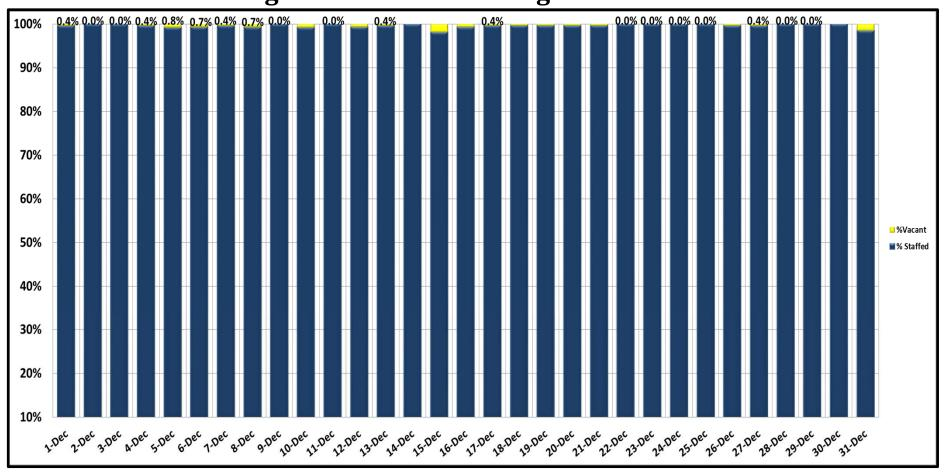


Percentage of Time Spent on the System as a Whole - December 2018



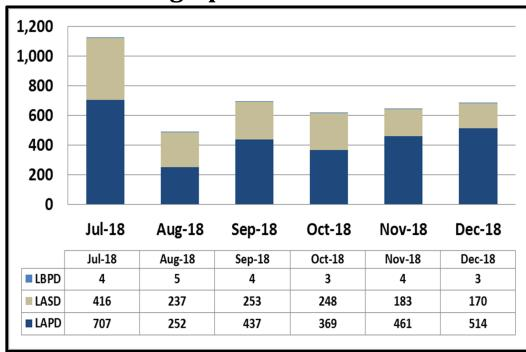


#### Ratio of Staffing Levels vs Vacant Assignments - December 2018





#### **Grade Crossing Operations - December 2018**

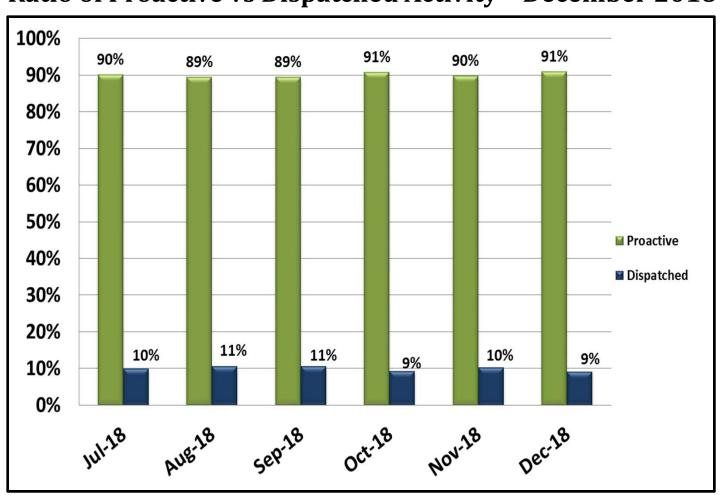


**Grade Crossing Operation Locations October:** 

- 1. Blue Line Stations (145)
- 2. Expo Line Stations (335)
- 3. Gold Line Stations (207)



#### **Ratio of Proactive vs Dispatched Activity - December 2018**





### **Homeless Outreach**

Current investment: over \$5M annually for the C3 Outreach teams (40 personnel)

#### Recently added:

• LAPD: 10 full-time HOPE Officers

LASD: MET Teams increased from 6 to 10

• LBPD: 2 Quality of Life Officers

Metro is also working with a consultant

