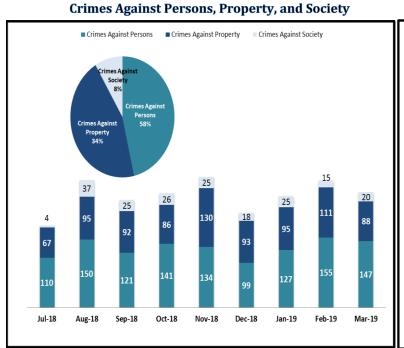
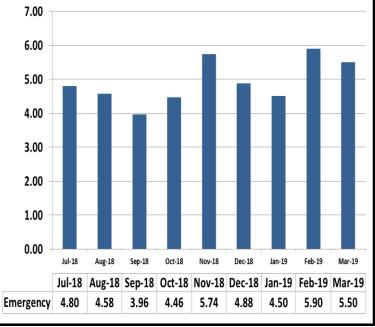
SYSTEM-WIDE LAW ENFORCEMENT OVERVIEW MARCH 2019 Attacht

Attachment A



When compared to the same period last year, Crimes Against Persons increased by 30 crimes, Crimes Against Property increased by 1 crime, and Crimes Against Society decreased by 8 crimes.

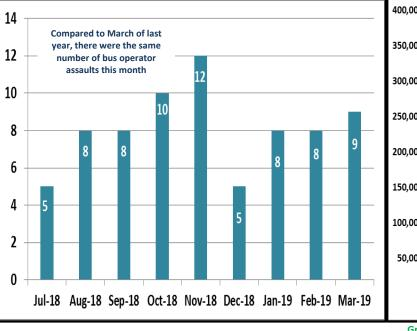
Bus Operator Assaults



Average Emergency Response Times

Average emergency response time was 5.50 mins.

Fare Compliance



400,000 350,000 300,000 250,000 261,900 200,000 227,421 186,187 184,18 150,000 54.03 30.11 100,000 85.59 <mark>66,280</mark> 50,000 <mark>63,177</mark> 44,621 47,418 49,621 47,912 31.198 35,138 21.242 23,943 14,734 20.54 15,069 14,121 15,441 16,772 17.780 9.714 0 4,145 4,717 Jul-18 Aug-18 Sep-18 Oct-18 Nov-18 Dec-18 Jan-19 Feb-19 Mar-19

Green Checks- Occurs when a patron has valid fare

Yellow Checks- Occurs when a patron has valid fare, but did not tap at transfer station

Red Checks- Occurs when a patron has invalid fare