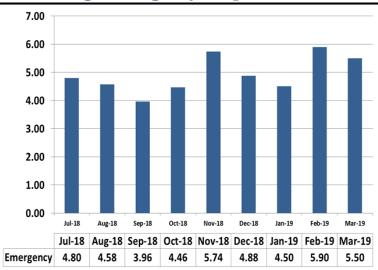
# KEY PERFORMANCE INDICATORS MARCH 2019

Attachment C

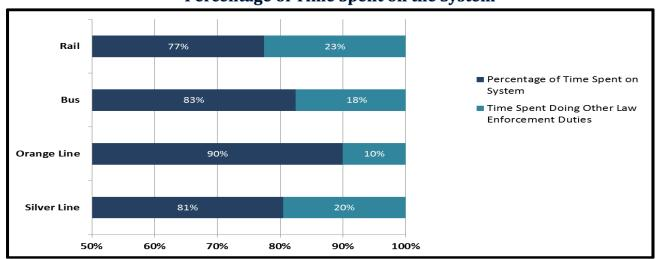
#### Crimes Against Persons, Property, and Society



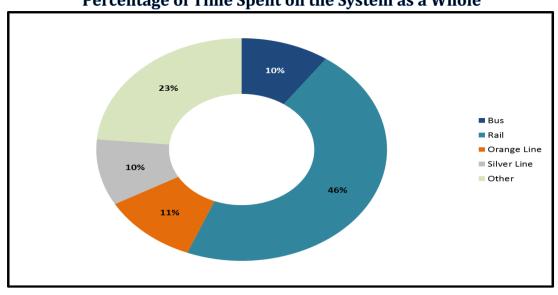
## **Average Emergency Response Times**



# Percentage of Time Spent on the System

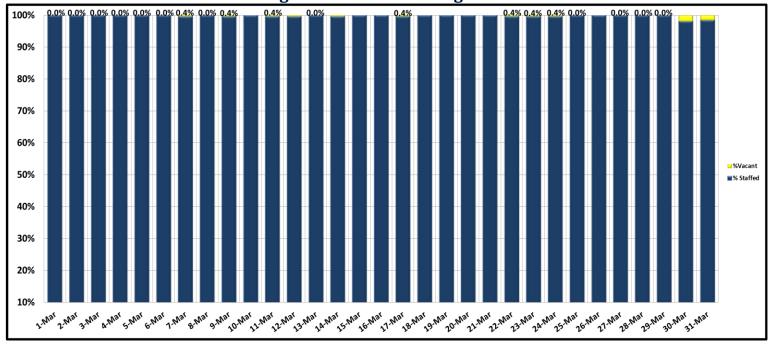


## Percentage of Time Spent on the System as a Whole

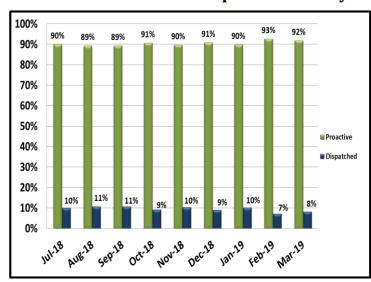


# KEY PERFORMANCE INDICATORS MARCH 2019

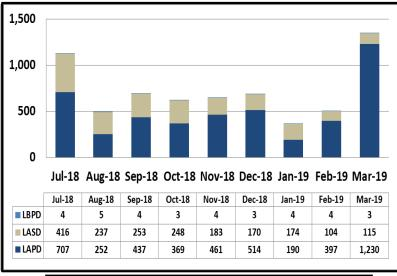
#### **Ratio of Staffing Levels vs Vacant Assignments**



#### **Ratio of Proactive vs Dispatched Activity**



### **Grade Crossing Operations**



Grade Crossing Operation Locations March:

- 1. Blue Line Stations (315)
- 2. Expo Line Stations (488)
- 3. Gold Line Stations (545)