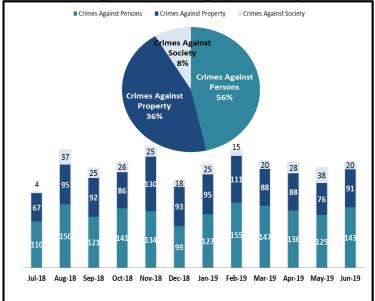
SYSTEM-WIDE LAW ENFORCEMENT OVERVIEW

JUNE 2019

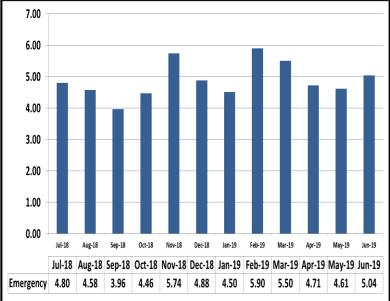
Attachment A





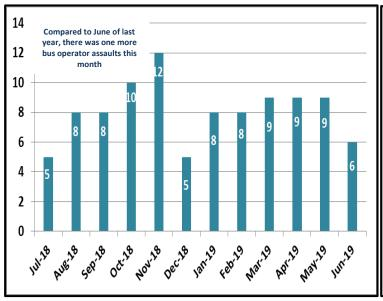
When compared to the same period last year, Crimes Against Persons increased by 3 crimes, Crimes Against Property decreased by 33 crimes, and Crimes Against Society decreased by 10 crimes.

Average Emergency Response Times

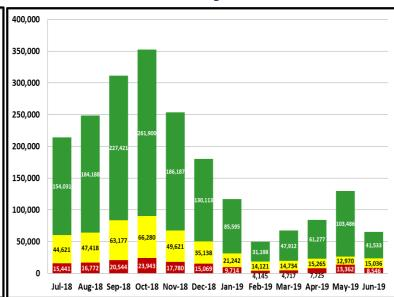


Average emergency response time was 5.04 mins.

Bus Operator Assaults



Fare Compliance



Green Checks- Occurs when a patron has valid fare

Yellow Checks- Occurs when a patron has valid fare, but did not tap at transfer station

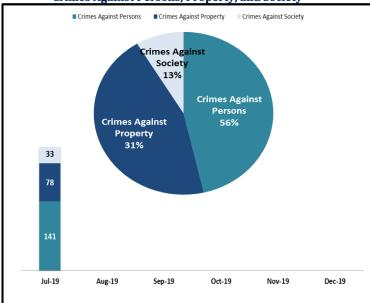
Red Checks- Occurs when a patron has invalid fare

SYSTEM-WIDE LAW ENFORCEMENT OVERVIEW

JULY 2019

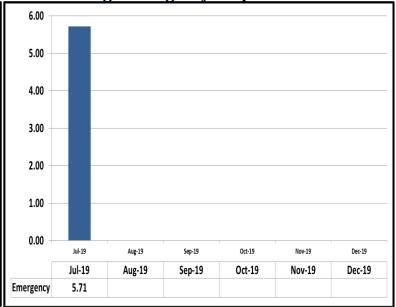
Attachment A





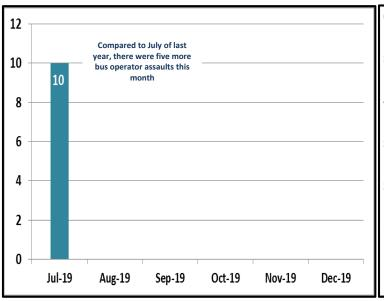
When compared to the same period last year, Crimes Against Persons remained the same, Crimes Against Property decreased by 19 crimes, and Crimes Against Society increased by 5 crimes.

Average Emergency Response Times

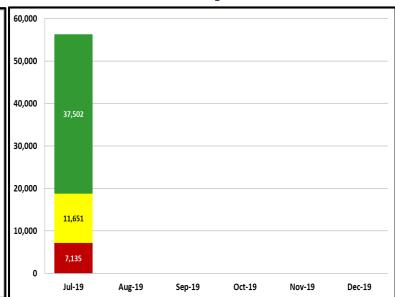


Average emergency response time was 5.71 mins.

Bus Operator Assaults



Fare Compliance



Green Checks- Occurs when a patron has valid fare

Yellow Checks- Occurs when a patron has valid fare, but did not tap at transfer station

Red Checks- Occurs when a patron has invalid fare