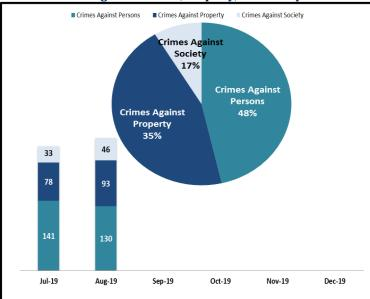
SYSTEM-WIDE LAW ENFORCEMENT OVERVIEW

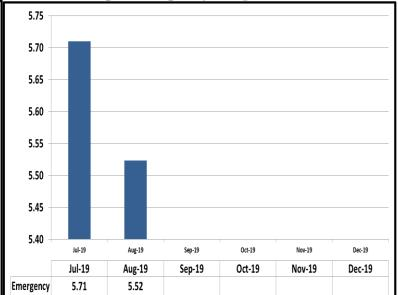
AUGUST 2019

Attachment A





Average Emergency Response Times



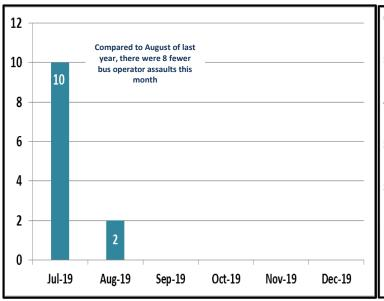
Average emergency response time was 5.71 mins.

Bus Operator Assaults

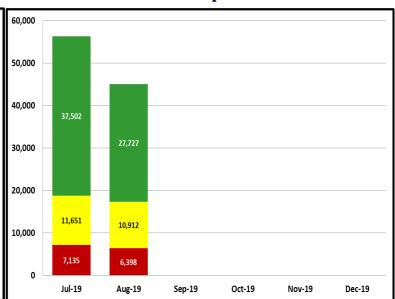
When compared to the same period last year, Crimes Against Persons

and Crimes Against Society increased by 9 crimes.

decreased by 20 crimes, Crimes Against Property decreased by 2 crimes,



Fare Compliance



Green Checks- Occurs when a patron has valid fare

Yellow Checks- Occurs when a patron has valid fare, but did not tap at transfer station

Red Checks- Occurs when a patron has invalid fare