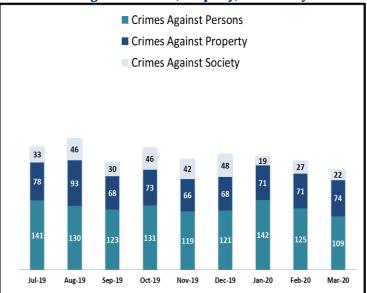
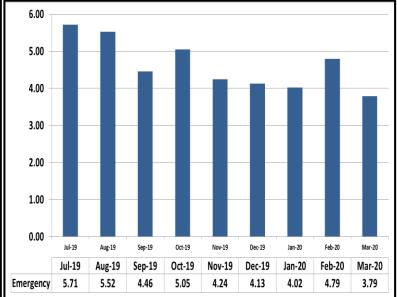
KEY PERFORMANCE INDICATORS MARCH 2020

Attachment C

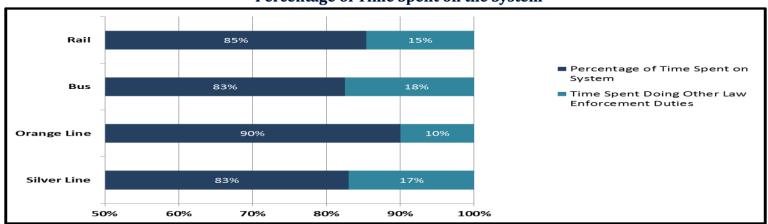




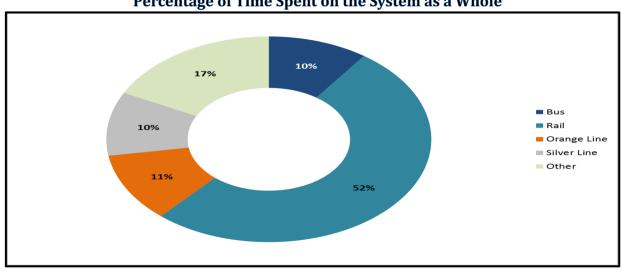
Average Emergency Response Times



Percentage of Time Spent on the System



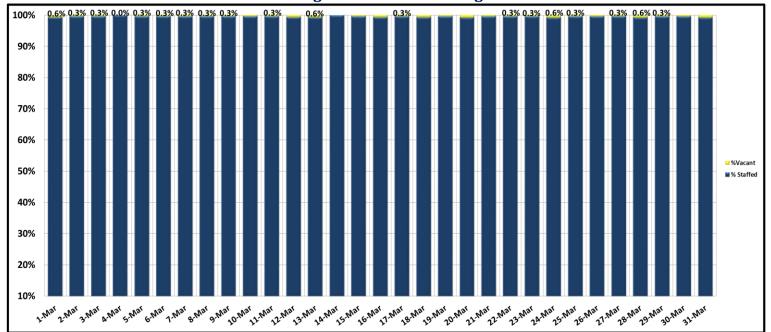
Percentage of Time Spent on the System as a Whole



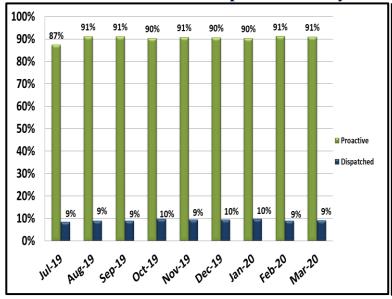
KEY PERFORMANCE INDICATORS MARCH 2020

Attachment C

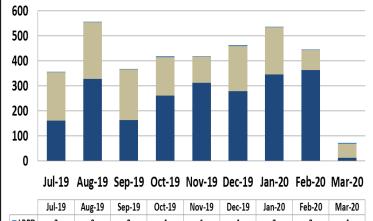
Ratio of Staffing Levels vs Vacant Assignments



Ratio of Proactive vs Dispatched Activity



Grade Crossing Operations



	Jul-19	Aug-19	Sep-19	Oct-19	Nov-19	Dec-19	Jan-20	Feb-20	Mar-20
■ LBPD	3	3	2	4	1	4	3	3	4
■ LASD	193	226	204	154	105	181	188	81	56
■ LAPD	162	329	163	261	313	279	347	363	13

Grade Crossing Operation Locations March:

- 1. Blue Line Stations (19)
- 2. Expo Line Stations (0)
- 3. Gold Line Stations (54)