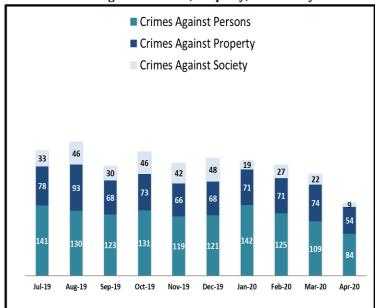
SYSTEM-WIDE LAW ENFORCEMENT OVERVIEW

APRIL 2020

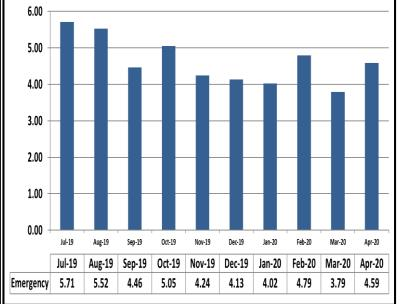
Attachment A



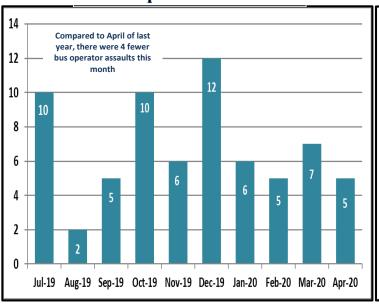
Average Emergency Response Times



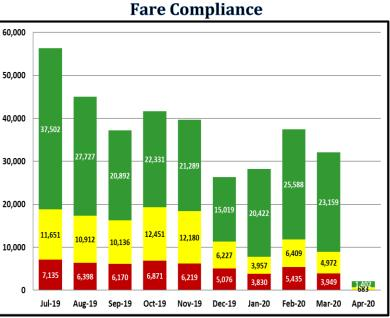
When compared to the same period last year, Crimes Against Persons decreased by 52 crimes, Crimes Against Property decreased by 34 crimes, and Crimes Against Society increased by 19 crimes.



Average emergency response time was 4.59 mins.



Bus Operator Assaults



Green Checks- Occurs when a patron has valid fare

Yellow Checks- Occurs when a patron has valid fare, but did not tap at transfer station

Red Checks- Occurs when a patron has invalid fare

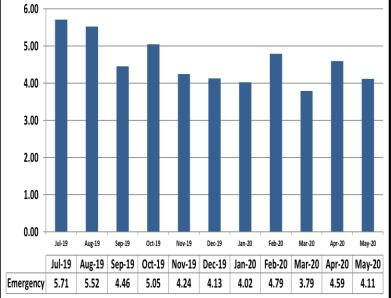
SYSTEM-WIDE LAW ENFORCEMENT OVERVIEW

MAY 2020

Attachment A

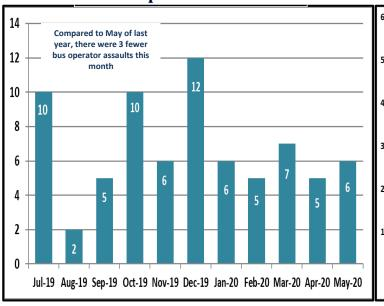


When compared to the same period last year, Crimes Against Persons decreased by 37 crimes, Crimes Against Property decreased by 34 crimes, and Crimes Against Society increased by 28 crimes.

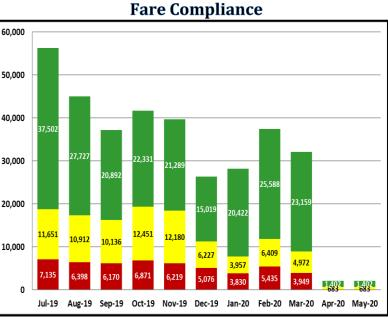


Average Emergency Response Times

Average emergency response time was 4.11 mins.



Bus Operator Assaults



Green Checks- Occurs when a patron has valid fare

Yellow Checks- Occurs when a patron has valid fare, but did not tap at transfer station

Red Checks- Occurs when a patron has invalid fare