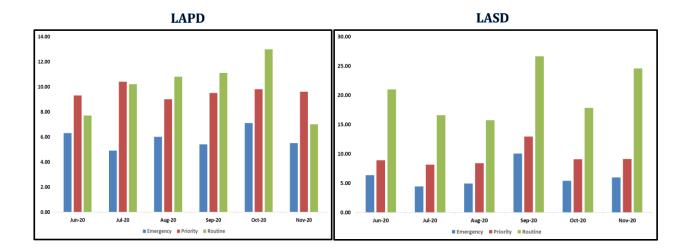
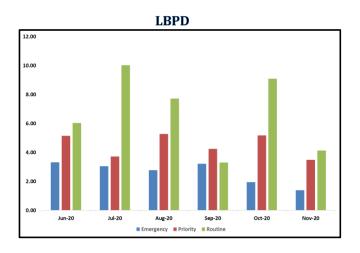
SYSTEM-WIDE LAW ENFORCEMENT OVERVIEW NOVEMBER 2020 Atta

Attachment A

Average Incident Response Times

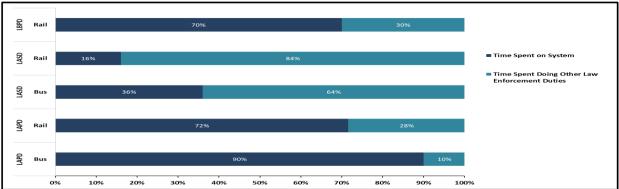




NOVEMBER 2020

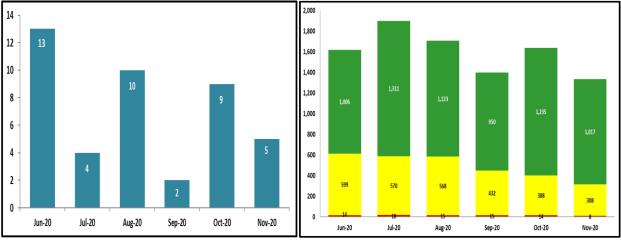
Attachment A

Percentage of Time Spent on the System



Bus Operator Assaults

Fare Compliance



Green Checks- Occurs when a patron has valid fare

Yellow Checks- Occurs when a patron has valid fare, but did not tap at

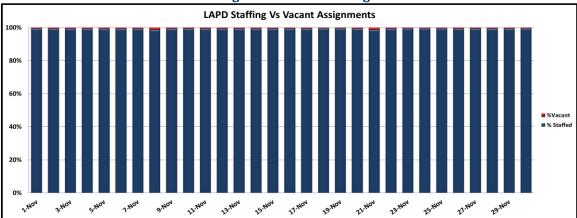
transfer station

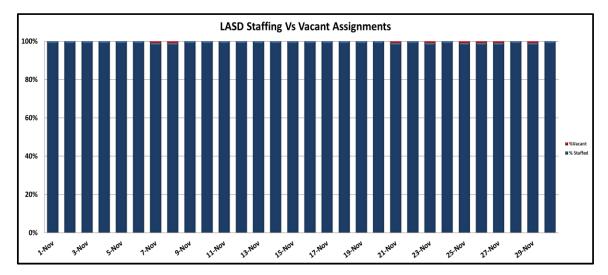
Red Checks- Occurs when a patron has invalid fare

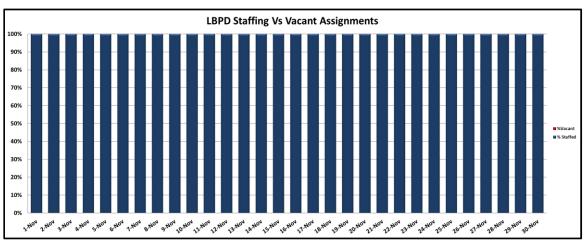
NOVEMBER 2020

Attachment A









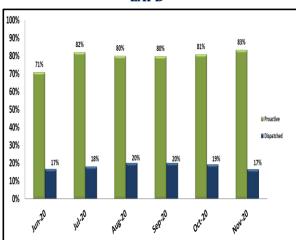
NOVEMBER 2020

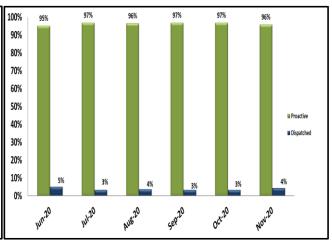
Attachment A

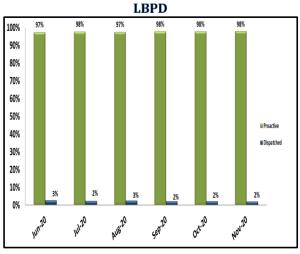
Ratio of Proactive vs Dispatched Activity

LAPD

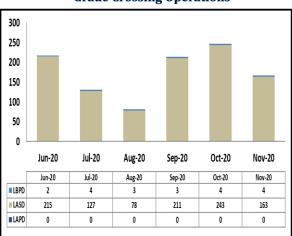
LASD







Grade Crossing Operations

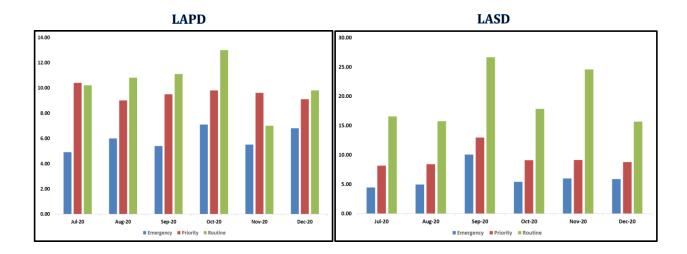


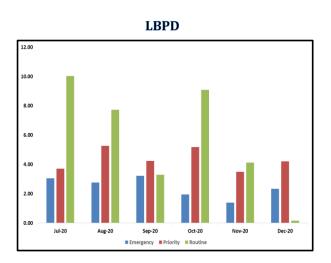
Grade Crossing Operation Locations November:

- Blue Line Stations (70)
- 2. Expo Line Stations (50)
- Gold Line Stations (47)

SYSTEM-WIDE LAW ENFORCEMENT OVERVIEW DECEMBER 2020 Attachment A

Average Incident Response Times

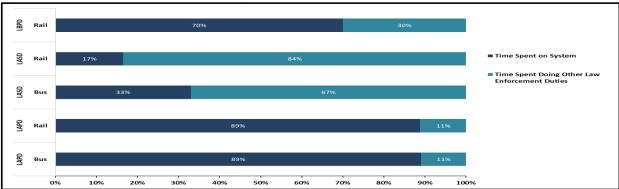




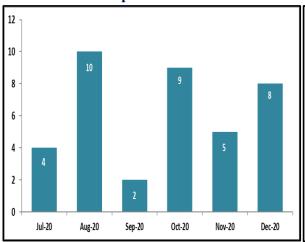
DECEMBER 2020

Attachment A

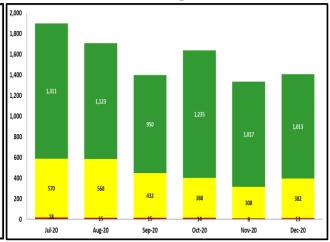
Percentage of Time Spent on the System



Bus Operator Assaults



Fare Compliance



Green Checks- Occurs when a patron has valid fare

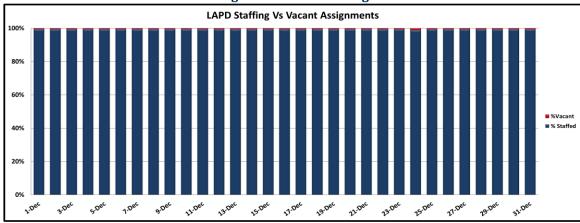
Yellow Checks- Occurs when a patron has valid fare, but did not tap at

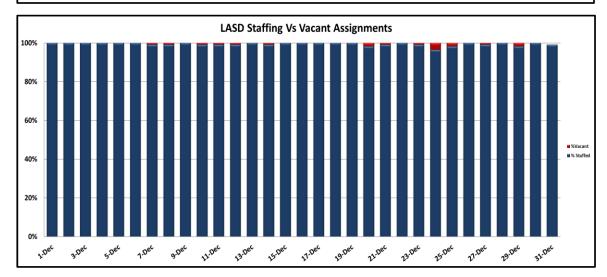
transfer station

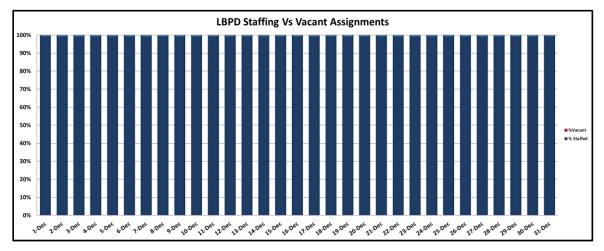
Red Checks- Occurs when a patron has invalid fare

DECEMBER 2020 Attachment A

Ratio of Staffing Levels vs Vacant Assignments







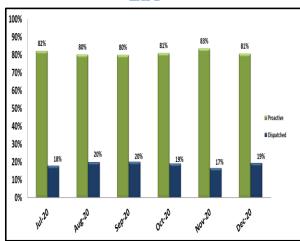
DECEMBER 2020

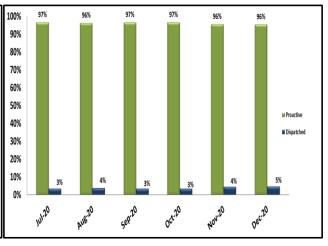
Attachment A

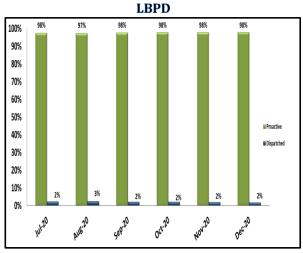
Ratio of Proactive vs Dispatched Activity



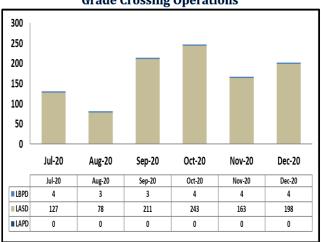
LASD







Grade Crossing Operations



Grade Crossing Operation Locations December:

- Blue Line Stations (70)
- 2. Expo Line Stations (58)
- Gold Line Stations (74)